


# **Storebrand Global Plus**

Prospectus 14 July 2025



## Content

Storebrand Global Plus	
Investment Objective	3
Target Group	4
Activity Level of the Fund	4
Risk	4
Environmental and/or social characteristics	6
Information about the Fund Company	15
The Funds and the legal status	16
Open a Fund saving	17
Fees and expenses	20
Applicable and maximum charges	20
General risk information	23
Different types of risk	23
Securities financing transactions	24
Sustainability	27
Tax rules	28
The fund saver's tax	28
Other information	29
Annual historical return for our funds (last 10 years)	31
Fund rules	70

This Prospectus for the Storebrand Global Plus ("the Fund"). It has been prepared in accordance with the Swedish Securities Funds Act (2004:46) and the Swedish Financial Supervisory Authority's (2013:9) on mutual funds. Investors' rights to complain and certain information on redress mechanisms are made available to investors pursuant to our complaints handling policy and procedure and also included in the Prospectus. There may be restrictions in which countries individual funds can be sold and marketed and no offer will be made in jurisdictions where such offer of marketing will be unlawful. Storebrand Fonder AB may terminate arrangements for marketing under the Cross-border Distribution Directive denotification process.

Prospectus and the fund rules for the fund together constitute the Prospectus, which can be found in English and/or Swedish at www.storebrandfonder.se.

# **Storebrand Global Plus**

#### **Investment Objective**

The fund's objective is to invest in companies with a high sustainability ranking and to reflect the long-term performance in the global stock markets, defined as the fund's benchmark index, with a high level of risk diversification.

Storebrand Global Plus is a sustainable, index-oriented equity fund that invests in a wide range of shares in different sectors in the global stock markets. The fund's performance is compared with an index that reflects the global stock market. Differences are expected in the return between the fund and the index, and deviations from the index may be significant as the fund follows our criteria for sustainable investments. This means that certain shares that are part of the index are excluded because they do not meet the sustainability requirements. The fund also actively selects companies with a low carbon footprint, those with a high sustainability rating, and allocates 10-15 percent of its assets to solution companies i.e. companies that are helping contribute to achieving the UN's global sustainable development goals. These companies are not necessarily in the fund's benchmark index.

The fund follows our standard for sustainable investments, which means, among other things, that we refrain from investing in companies that are in breach of international standards and conventions. These include human rights, labour law and international law, corruption and financial crime, serious climate and environmental damage, and controversial weapons (land mines, cluster bombs and nuclear weapons). We also exclude companies where more than 5 per cent of net sales come from the production and/or distribution of fossil fuels, tobacco, weapons, alcohol, gambling, pornography, cannabis or companies with large fossil reserves.

The assets may be invested in transferable securities, derivative instruments, fund units and also in accounts with credit institutions. The fund may invest no more than ten per cent of the value in fund units. The fund mainly invests in equities and may use derivative instruments and OTC-derivates to streamline management. Streamlining management refers to such trading in derivative instruments that aims to reduce costs and risks in management.

#### **Benchmark Index**

MSCI World, net return.

#### **Share Classes**

The fund comprises share classes subject to the following conditions:

#### Share class A SEK

Accumulating (non-dividend-paying) share class, traded in SEK.

#### Share class B SEK

Dividend-paying share class, traded in SEK with a minimum initial subscription amount of one 100.000 SEK.

#### Share class C SEK

Accumulating (non-dividend-paying) share class, traded in SEK and with special conditions for distribution. The fund does not pay dividends, all income is reinvested. No distribution fee or refund of part of the management fee to the investor is paid by the fund company.

#### Share class D SEK

Dividend-paying share class, traded in SEK and with special conditions for distribution. No distribution fee or refund of part of the management fee to the investor is paid by the fund management company.

#### Share class A EUR

Accumulating (non-dividend-paying) share class, traded in EUR.

#### Share class B EUR

Dividend-paying share class, traded in EUR with a minimum initial subscription amount of one 10.000 EUR.

#### Share class C EUR

Accumulating (non-dividend-paying) share class, traded in EUR and with special conditions for distribution. The fund does not pay dividends, all income is reinvested. No distribution fee or refund of part of the management fee to the investor is paid by the fund company.

#### Share class D EUR

Dividend-paying share class, traded in EUR and with special conditions for distribution. No distribution fee or refund of part of the management fee to the investor is paid by the fund management company.

#### Share class A NOK

Accumulating (non-dividend-paying) share class, traded in NOK.

#### Share class C NOK

Accumulating (non-dividend-paying) share class, traded in NOK and with special conditions for distribution. The fund does not pay dividends, all income is reinvested. No distribution fee or refund of part of the management fee to the investor is paid by the fund company.

#### Share class A USD

Accumulating (non-dividend-paying) share class, traded in USD.

#### Share class C USD

Accumulating (non-dividend-paying) share class, traded in USD and with special conditions for distribution. The fund does not pay dividends, all income is reinvested. No distribution fee or refund of part of the management fee to the investor is paid by the fund company.

#### **Dividend**

The accumulating, non-dividend-paying share classes, the fund does not pay dividends, but all income is reinvested.

Dividends are paid for dividend-paying share classes. Normally, the dividend is paid during March – June. The goal is to distribute between 4 and 6 % of the value of the unit annually at the time of the fund company's decision on dividend. Further information on the basis for the dividend can be found in the fund rules.

#### **Target Group**

The fund is suitable for those who want a index-oriented fossil-free equity fund at a low fee with a preference for choosing companies that are ranked high in sustainability and which follows the largest listed companies companies on the global stock market. The investment horizon should be at least five years and one must be able to accept that large rate fluctuations may occur.

#### How are sustainability risks integrated?

A sustainability risk is defined as an environmental, social, or corporate governance-related event or circumstance that, if it were to occur, would have an actual or potential significant negative impact on a company's value. The risk that an investment's return is adversely impacted by sustainability risks varies depending on the specific company risk, the type of asset and the region. It is therefore important to be transparent about what the overall sustainability risk in the Fund looks like. Higher sustainability risk means a higher probability that adverse impacts will materialize. The Fund is an index-oriented equity fund where management of sustainability risks is part of the sustainability analysis that rates all companies in the fund's investment universe. By using many independent sources of information in our sustainability analysis, with a large number of different indicators tailored to each individual sector, our opinion is that the sustainability analysis ensures that significant sustainability risks are reflected in investment decisions. Through this holistic approach to risk management, companies are also identified that act in a way that goes against established norms regarding corporate governance and good market practices, which makes it more difficult to realize the UN's Global Sustainability Goals. In our sustainability analysis, data from external suppliers of sustainability data is used combined with internal sustainability analysis.

Sustainability risks are primarily managed by selecting companies based on a sustainability analysis, exclusion of companies and influencing companies in the form of dialogue and active ownership management. Active ownership is a way for us to reduce risks and improve the quality of our funds, but also to contribute to the transition towards a more sustainable world. Therefore, we not only address challenges that arise in our portfolio companies, but also work proactively so that both we and the portfolio companies have a positive impact on the outside world; a more proactive approach aims to identify potential sustainability risks and urge companies to address the risks before a controversy arises.

Our belief is that we reduce the risk of potential adverse impact on the Fund's return by taking sustainability risks into account in our investments, because the Fund has far-reaching exclusion criteria and that through active ownership, we minimize and mitigate the sustainability risks in the companies we invest in. The Fund's sustainability risk is 18,33/100 (where 0 is the best), which according to our assessment means a limited risk of adverse impact on returns.

As a result of its exclusion strategy regarding fossil fuels and the integration of sustainability in the investment process, the Fund has a low exposure to the companies with the highest climate-related risk, i.e., companies with exposure to coal, oil, and gas.

We are convinced that companies that understand and integrate sustainability work into their business strategy will be more successful in the long term and will thus be able to provide a better risk-adjusted return over time.

#### **Activity Level of the Fund**

The activity level of the fund is measured with tracking error. The level of tracking error is due to the fact that the fund's objective is to simulate the development of its benchmark index. The fund is an index-oriented fund and the fund's benchmark index is relevant as it reflects the markets in which the fund invests. Achieved tracking error is in line with how the management is intended to

be conducted as well as the fund's investment focus and objectives.

In the section fees and costs you will find a table of the fund's tracking error.

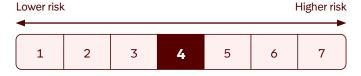
#### Risk

Investments in equity funds are associated with a risk of large price fluctuations (market risk). The fund invests globally, and investments are allocated across companies in several sectors or branches, which reduces the risk in the fund.

As the fund's assets are invested almost exclusively in foreign equities, changes in exchange rates will have an impact on returns (currency risk). Under extreme market conditions, there may be a risk of not being able to withdraw funds from the fund within the set time (liquidity risk).

As the fund consists of different share classes, changes in exchange rates can mean that the risk classification differs between different share classes depending on the currency in which the share class is traded.

Sustainability risk is an environmental, social, or corporate governance-related event or circumstance that would have an actual or potential significant negative impact on a company's value. This is handled by selecting companies based on our sustainability analysis, exclusions, and influence in the form of dialogue and active ownership management.



#### Sustainability in the Fund

The Fund promotes environmental and/or social characteristics and this Prospectus contains on the next page the information to be provided for the Fund under Article 8 of Regulation (EU/2019/2088), SFDR. The Fund integrates environmental, social, and corporate governance factors (ESG) in the investment process and investment decisions. This is done, inter alia, with the help of our own sustainability analysis that rates the company's prerequisites for managing sustainability risks and opportunities. Through our sustainability analysis, the companies receive an individual sustainability rating that the managers can refer to. In the annex, you can read more about the characteristics promoted by the Fund, which exclusion strategy the Fund applies, how adverse impacts for sustainability factors (PAI, Principal Adverse Impacts) are taken into account, the goals of the sustainable investments that the Fund partly intends to achieve and the minimum proportion of sustainable investments in the Fund as well as the investment strategy and asset allocation of the Fund. Additional sustainability-related information, a separate document, can be found in the Fund list: www.storebrandfonder.se.

More information about the Fund company's method for assessing negative consequences for sustainability factors, how the Fund company assesses that an economic activity, "does not cause significant harm" and methods and principles for assessing good corporate governance practices can be found at <a href="https://www.storebrandfonder.se/sfdr">www.storebrandfonder.se/sfdr</a>. To read more about our Inclusion, Exclusion and Active Ownership strategies as well as our policy for sustainable investments go into <a href="https://www.storebrandfonder.se/sustainability">www.storebrandfonder.se/sustainability</a>.

#### Historical return

Through the <u>link</u>, you will find a graph displaying the fund's historical performance over the past ten calendar years. If the fund has existed for a shorter period, the graph instead shows as many full years as the fund has been in existence. The data is presented in Swedish kronor (SEK) for share class A SEK.

The return is calculated with the dividend reinvested. No account is taken of inflation. The return is reported after tax and fees. Historical returns do not guarantee future returns.

#### ANNEX II

Pre-contractual disclosure for the financial products referred to in Article 8, paragraphs 1, 2 and 2a, of Regulation (EU) 2019/2088 and Article 6, first paragraph, of Regulation (EU) 2020/852

Product name: Storebrand Global Plus Legal entity identifier: 529900AHK9SXBSTO4F94

## **Environmental and/or social characteristics**

# Sustainable investment: means an investment in an economic activity that contributes to an environmental or social objective, provided that the investment does not significantly harm any environmental or social objective and that the investee companies follow good governance practices.

The **EU Taxonomy** is a classification system laid down in Regulation (EU) 2020/852, establishing a list of environmentally sustainable economic activities. That Regulation does not lay down a list of socially sustainable economic activities. Sustainable investments with an environmental objective might be aligned with the Taxonomy or not.





## What environmental and/or social characteristics are promoted by this financial product?

Storebrand Global Plus integrates ESG aspects (environmental, social and corporate governance issues) into the decisions. These aspects include both ESG risks and limiting climate change. In the Sustainability analysis of the companies, we measure, among other things, financially significant risks regarding environmental, social and corporate governance issues that have a significant impact on the company's financial value. We analyze both ESG risks and SDG opportunities (the UN's global sustainability goals) and weigh these together into a rating.

#### The Fund promotes environmental characteristics by:

- The Fund promotes environmental characteristics by investing in companies whose economic
  activities are deemed to contribute to an environmental objective under the UN Sustainable
  Development Goals and the Paris Agreement and/or activities aligned with the EU taxonomy.
- Apply exclusion criteria for companies with activities linked to fossil fuels or with large fossil fuel reserves, as well as companies that violate international norms and conventions on environmental issues.
- Take into account the main negative impacts on sustainability factors (PAI) related to the
  environment and climate.

#### The fund promotes social characteristics by:

- Investing in companies whose economic activities are deemed to contribute to a social objective as defined by the UN Sustainable Development Goals and the Paris Agreement
- Applying exclusion criteria for companies with activities related to prohibited weapons, nuclear weapons, arms and munitions, alcohol, tobacco, cannabis, pornography, commercial gambling and by excluding companies that are confirmed to act in violation of international norms and conventions related to human rights, labour law or anti-corruption and bribery.
- Consider the main negative impacts on sustainability factors (PAI) related to human rights, labour law and anti-corruption and bribery.
- Promote good corporate governance and sustainable business practices through active ownership and advocacy.

#### The fund selects and optimises the portfolio based on

- Companies with low carbon impact (scope 1 and 2),
- Companies with a high ESG rating (Storebrand's sustainability rating for over 4,000 companies)

• What sustainability indicators are used to measure the attainment of each of the

10-15 % solution companies in areas such as renewable energy, environmentally friendly transport, recycling and water.

The Fund does not use a benchmark to achieve the environmental and/or social characteristics it promotes.

- environmental or social characteristics promoted by this financial product? Share of sustainable investments (%)
- The fund's carbon footprint calculated based on the holdings' greenhouse gas emissions (scope 1 and 2)
- The fund's sustainability rating (scale 1-10), based on Storebrand's own assessment that takes into account environmental, social and governance aspects
- The proportion of the fund's revenues (%) classified as green according to FTSE Green Revenue
- The percentage of the fund's holdings (%) linked to Science Based Targets
- Proportion of the fund's investments linked to companies in the fossil fuel sector (PAI 4)
- Existence of violations of the UN Global Compact principles and the OECD Guidelines for Multinational Enterprises (PAI 10)
- Exposure to controversial weapons, including anti-personnel mines, cluster munitions, chemical and biological weapons (PAI 14)
- Revenue from the production and distribution of prohibited weapons, nuclear weapons, other weapons and munitions, as well as from activities related to alcohol, tobacco, cannabis, pornography, commercial gambling and fossil fuels
- What are the objectives of the sustainable investments that the financial product partially intends to make and how does the sustainable investment contribute to such objectives Sustainable investments primarily contribute to the stated objectives by investing in companies that support the 17 UN Sustainable Development Goals or activities aligned with the EU taxonomy. This is achieved by companies exceeding a minimum level of turnover that is in line with the SDGs or the EU taxonomy, or a combination of these. In addition to the company's turnover, capital expenditure (CAPEX) or operating expenditure (OPEX) can also be used to assess a company's contribution to these goals.

For an investment to be considered sustainable, at least one of the following criteria must be met:

- The company or issuer has at least 25 % of its revenue directed towards an environmental or social goal contributing to the achievement of the Global Goals, SDG's.
- Issuer with at least 25 % of their reported CapEx, OpEx or revenue aligned with the EU
- Issuer with at least 25 % green revenues

**Sustainability** indicators measure how the environmental or social characteristics promoted by the financial product are attained.

At the same time, a sustainable investment must not cause any significant harm to other environmental or social objectives and must follow good corporate governance practices.

The Fund's sustainable investments contribute to the following environmental objectives defined in the EU taxonomy of environmentally sustainable activities: climate change mitigation and adaptation.

The distribution of investments contributing to social or environmental objectives may change over time, depending on the fund's composition.

How do the sustainable investments that the financial product partially intends to make,
 not cause significant harm to any environmental or social sustainable investment
 objective?

To be classified as sustainable investments, companies whose economic activities contribute to the achievement of an environmental or social objective must not simultaneously cause significant harm. To ensure this, we adhere to a number of principles.

All investments in the fund are checked, both at the time of investment and on an ongoing basis, against the fund's exclusion criteria to ensure that no companies are involved in activities considered incompatible with the fund's focus.

The aim of our sustainability criteria is to reduce risk in our funds and help generate strong risk-adjusted returns. Additionally, we want to ensure our investments align with international standards and conventions, such as the United Nations Declaration of Human Rights, while avoiding product categories and sectors that are not sustainable.

Certain economic activities and sectors pose a high risk of causing significant harm to the environment and society. To ensure that the fund does not invest in these, its holdings are analyzed to identify companies that violate our exclusion criteria or exceed established limits.

All investments are subject to a screening process to assess whether the investee is negatively affecting environmental or social objectives related to;

- · Significant damage to the environment or climate,
- Significant harm to workers, communities and society, such as severe and systematical violations of international law and human rights,
- · Significant damage through gross corruption and financial crime,
- Production and distribution of controversial weapons,
- · Production and distribution of tobacco and cannabis,
- · Production and distribution of alcohol,
- Production and distribution of pornography,
- Production and distribution of commercial gaming activities,
- Production and distribution of coal, oil and gas, as well as large fossil reserves,
- Production and distribution of oil sands, and operations in biodiversity sensitive areas, deep sea mining, mining operations that conduct direct marine or riverine tailings disposal,
- Companies that are involved in deforestation or conversion of native ecosystems through severe and/or systematic unsustainable production of palm oil, soy, cattle, timber, cocoa, coffee, rubber and minerals,
- Companies involved in lobbying that deliberately and systematically work against international norms and conventions, such as the goals and targets enshrined in the Paris Agreement or the Global Biodiversity Framework,
- Countries that lack basic institutions to prevent corruption, meet basic laying social and political rights and contributing to maintaining international peace and security.

#### - How have the indicators for adverse impacts on sustainability factors been taken into account?

The Investment Manager takes into account the indicators for adverse impacts on sustainability factors in all of the Investment Manager's investment decisions on an ongoing basis. The Fund will only invests in companies that have gone through the Management Company's own sustainability analysis. The Fund's viable investments are made in companies whose products and services contribute to achieving a positive impact and a more sustainable development.

Principal adverse impacts are the most significant negative impacts of investment decisions on sustainability factors relating to environmental, social and employee matters,

respect for human rights, anti-corruption and anti- bribery matters.

ī

П

1

П 1

1

The DNSH-test consists of an exclusionary screening of companies which exceed set thresholds. The exclusionary screening consists of three components: 1) norm-based exclusion screening, 2) product-based exclusion screening and 3) sovereign bond screening.

Companies that are non-compliant with the below are not eligible as sustainable

All of the underlying securities are assessed for adverse impacts as part of the DNSHprocess in the following manner:

1) For several of the adverse impact indicators the set thresholds defines what is considered as significant harm to environmental or social objectives, based on the indicators measured by the Investment Manager. An investment that exceeds the defined thresholds is excluded from the Fund's investment universe.

For indicators without a defined threshold, the dedicated sustainability team is responsible to assess each entity on an individual basis, where data from an external data provider is used to assess whether an entity is involved with a breach or in risk of breaching one of these indicators. In this assessment conditions such as severity, scope of harm, and risk of recurrence is analyzed using a predefined scoring table to ensure consistency in the evaluation process. The final decision to exclude the investment from Sub-Fund's investment universe is however qualitative and based on the evaluation of the dedicated sustainability team and the assessment of the issue by the Investment Manager's Sustainable Investment Committee.

2) Adverse impacts indicators are accounted for, and for all of the underlying securities based on the data availability, coverage and quality which allows for setting measurable or quantifiable thresholds, or where there is sufficient information to make a qualitative assessment of adverse impacts. As the data quality and availability improves, the Investment Manager will be considering a range of methods to better account for these and mitigate adverse impact.

The Fund's screening and exclusion process described above covers several of the indicators for adverse impacts on sustainability factors listed in Annex I. In the DNSHprocess, The Fund currently considers the following indicators from Table 1 of Annex I:

PAI 4 Exposure to companies active in the fossil fuel sector

PAI 7 Activities negatively affecting biodiversity sensitive areas

PAI 8 Emissions to water

PAI 9 Hazardous waste

PAI 10 Violations of UNGC principles and OECD guidelines

PAI 14 Exposure to controversial weapons

PAI 16 Sovereigns: Investee countries subject to social violations

In addition the Fund considers the following indicator from Table 2 of Annex 1: PAI 15 Deforestation

The Fund's investment universe is monitored daily for potential breaches of Storebrand Sustainable Investment Policy and screened quarterly to assess if companies are in breach of this sustainability policy.

Storebrand's Investment Control and Analytics (ICA) department is responsible for verifying that management complies with individual mandates as well as internal and external laws and regulations. As part of the daily compliance controls, all trades and positions are controlled for breaches on the Group Sustainability Policy, including the above-mentioned exclusion criteria's.

How are the sustainable investments aligned with the OECD Guidelines for Multinational Enterprises and the UN Guiding Principles on Business and Human Rights?

The alignment of sustainable investments with the OECD Guidelines for Multinational Enterprises and the UN Guiding Principles on Business and Human Rights is ensured by the fund management company through the exclusion of companies that are confirmed to be in violation of these guidelines. The fund's compliance with this is monitored on a daily basis.

The EU Taxonomy sets out a "do not significant harm" principle by which Taxonomy-aligned investments should not significantly harm EU Taxonomy objectives and is accompanied by specific EU criteria.

The "do no significant harm" principle applies only to those investments underlying the financial product that take into account the EU criteria for environmentally sustainable economic activities. The investments underlying the remaining portion of this financial product do not take into account the EU criteria for environmentally sustainable economic activities.

Any other sustainable investments must also not significantly harm any environmental or social objectives.



## Does this financial product consider principal adverse impacts on sustainability factors?

\_ No

#### Yes

The portfolio manager considers principal adverse impacts on sustainability factors (PAI). The Fund's exclusion strategy covers several of the principal adverse impacts on sustainability factors (PAI). The exclusions aim to ensure that companies are not involved in activities with an elevated risk of contributing negatively to sustainability factors. Fossil fuel companies and companies confirmed to be acting in violation of international norms and conventions related to human rights, the environment, labour law or anti-corruption and bribery. Checks regarding the fund's exclusion strategy are made at the time of investment and on an ongoing basis.

Storebrand's method for identifying PAI, negative consequences for sustainability factors, is a traffic light system: laggards (red PAI), middle performers (yellow PAI) and leaders (green PAI) so that risks can be avoided, and more capital can be allocated to those with high sustainability performance and what we call solution companies and companies with a high sustainability rating.

The following analytical work can be linked to the different levels of PAIs:

RED: Companies identified as laggards will be further analysed by the Risk & Ownership team and may result in exclusions depending on the risk and severity of the identified negative impact and the total cumulative negative impact across all PAI indicators.

YELLOW: Companies identified as PAI intermediate performers will also be further analysed with the aim of mitigating negative impacts through, for example, dialogue.

GREEN: For leaders, the PAI data will mean that it can be further integrated into financial decisions with the aim of allocating more capital to PAI leaders and thus lifting the sustainability value of the fund.

Data quality and data availability currently affect the integration of key negative sustainability impacts into management.

For companies considered to have high PAI risks, these are primarily managed through exclusion or active governance and engagement.

Information on material adverse impacts on sustainability factors will be disclosed in the Fund's annual report, which is available in the fund list on our website.



The investment **strategy** guides investment decisions based on factors such as investment objectives and risk tolerance.

#### What investment strategy does this financial product follow?

We integrate sustainability into investment decisions through our processes and practies with three methods:

#### **Exclusion strategy:**

The Fund does not invest in companies involved in products and services that are at high risk of having an adverse negative impact on the outside world and society and to reduce the risk in the Fund. The Fund applies sustainability requirements in the form of an exclusion strategy, which means that the Fund refrains from investing in companies that violate international norms and conventions. It includes human rights, labour law and international law, corruption and economic crime, serious climate and environmental damage, deforestation and controversial weapons (antipersonnel mines, cluster munitions, chemical and biological weapons). The Fund also excludes companies with operations linked to tobacco, weapons, alcohol, gambling, pornography, cannabis, fossil fuels (coal, oil, gas), oil sands and companies with large fossil reserves. The exclusions that result from this are binding on the Fund company in the management of the Fund.

#### Sustainability analysis:

The Fund has specific and stated criteria for selecting companies based on environmental, social and corporate governance issues. Each individual company that is selected for the Fund, and continuously after the acquisition of a security, is assessed and graded based on our fundamental sustainability analysis where the companies are classified based on many different sustainability indicators, have comprehensive systems for managing ESG risks and contribute positively to the UN's Global Sustainability Goals. In the sustainability analysis, both ESG risks and SDG opportunities are analysed and combined into a rating. 50 percent of the rating is based on the ESG risks and 50 percent on the SDG opportunities. The SDG rating measures opportunities linked to the UN's Global Sustainability Goals and the Paris Agreement with a focus on products and services that help achieve the SDGs. Equality makes up 10 percentage points of the SDG grade.

The fund also actively selects companies with a low carbon footprint, those with a high sustainability rating, and allocates 10-15 percent of its assets to solution companies (defined as companies that provide products and services contributing to solutions for climate and sustainability challenges) and to companies with a high proportion of green revenue according to FTSE Green Revenue.

#### Asset Stewardship:

Our specialists in sustainable investments and corporate governance together with our Investment Manager have ongoing dialogue and meetings with the companies, by telephone, email or personal meetings. This takes place both reactively if a controversial event has occurred and proactively within our prioritized areas of influence. In the case of common issues, we join forces with other large owners through our involvement in, among other things, PRI (UN Principles for Responsible Investment) to gain greater influence. We generally vote at general meetings where we have a significant ownership, on matters deemed to be in the interests of the shareholders and on matters that are not in line with our ownership governance policy.

The fund promotes a transition to a low-carbon (greenhouse gas) world by excluding companies with activities linked to fossil fuels, have large fossil fuel reserves and companies that that violate international norms and conventions related to environmental issues.

 What are the binding elements of the investment strategy used to select the investments to attain each of the environmental or social characteristics promoted by this financial product?

The binding elements of the Fund's investment strategy are as follows:

- Exclusion strategy: The fund applies an exclusion strategy, which is binding in the management of the fund.
- Share of sustainable investments: The fund maintains a minimum proportion of sustainable investments, based on the assessment methodology applied by the fund management company, which is binding in the management of the fund.

### Good governance

practices include sound management structures, employee relations, remuneration of staff and tax compliance.  What is the committed minimum rate to reduce the scope of the investments considered prior to the application of that investment strategy?

The Fund has no commitment to reduce the size of its investments by a minimum percentage.

- What is the policy to assess good governance practices of the investee companies?
   The fund has an exclusion strategy to assess whether the companies in its investment universe adhere to good corporate governance practices. The assessment process consists of two steps:
- 1) A data-driven analysis, in which Storebrand's data providers assign a rating to the companies. This rating reflects how well the companies perform in relation to good corporate governance.

The analysis considers corporate governance practices using several key indicators, including:

- · Board and management quality and integrity,
- · Board structure,
- · Ownership and shareholder rights,
- Remuneration packages,
- Auditing and financial reporting,
- · Stakeholder governance.

We also receive information on potential incidents and controversies from our data providers, which is used for further internal assessment.

As part of this screening, Storebrand also evaluates whether companies comply with the OECD Guidelines for Multinational Enterprises and the UN Global Compact, along with their underlying conventions. This screening aims to assess how companies adhere to these standards, and, in cases of breaches, how they respond to incidents and implement corrective actions.

In line with the exclusion criteria outlined above, the fund does not invest in companies involved in corruption or economic crime, or those that violate international norms and conventions. This includes companies that breach human rights, international law, and labor rights, or are responsible for significant climate or environmental damage. We screen our holdings for these criteria every quarter, using data from external data providers.

2) An internal qualitative assessment is conducted, where the Risk & Ownership team evaluates the seriousness of a breach, whether it has occurred or is believed to be likely to occur. This assessment is based on qualitative factors, such as geography, sector, and the severity of the individual breach. All companies assessed are anonymized, and the final decision on exclusion is made by Storebrand's Investment Committee.



#### What is the asset allocation planned for this financial product?

The schematic below illustrates the minimum proportion of the Fund's investments that meet the environmental or social characteristics promoted by the Fund, as well as the minimum proportion of sustainable investments.

The Fund will invest at least 30 percent in sustainable investments, with the intention of reaching around 35 percent. The remainder of the investments will align with the Fund's promotion of environmental and/or social characteristics, along with a small proportion allocated to cash for liquidity management.

#### Asset allocation

describes the share of investments in specific assets.

Taxonomy-aligned activities are expressed as a share of:

- turnover reflecting the share of revenue from green activities of investee companies

#### - capital expenditure (CapEx) showing the green investments made by investee companies, e.g. for a transition to a green economy.

- operational expenditure (OpEx) reflecting green operational activities of investee companies.

To comply with the EU Taxonomy, the criteria for fossil gas include limitations on emissions and switching to renewable power or low-carbon fuels by the end of 2035. For nuclear energy, the criteria include comprehensive safety and waste management rules.

**Enabling** activities directly enable other activities to make a substantial contribution to an environmental objective.

**Transitional** activities are activities for which low-carbon alternatives are not yet available and among others have greenhouse gas emission levels corresponding to



Aligned with E/S characteristics includes the investments of the financial product used to attain the environmental or social characteristics promoted by the financial product.

Other includes the remaining investments of the financial product which are neither aligned with the environmental or social characteristics, nor are qualified as sustainable investments.

The category #1 Aligned with E/S characteristics covers:

- The sub-category #1A Sustainable covers sustainable investments with environmental or social objectives.
- The sub-category #1B Other E/S characteristics covers investments aligned with the environmental or social characteristics that do not qualify as sustainable investments.

#### How does the use of derivatives attain the environmental or social characteristics promoted by the financial product?

The fund does not use derivatives to achieve the environmental or social characteristics it promotes.



#### To what minimum extent are sustainable investments with an environmental objective aligned with the EU Taxonomy?

The fund has a committed minimum share of sustainable investments in accordance with Article 2(17) of the SFDR. These sustainable investments may be either aligned with the EU Taxonomy, environmentally sustainable in other ways, or have social objectives. The allocation between these categories of sustainable investments may vary over time. However, the fund does not commit to a specific minimum share of sustainable investments that meet the criteria for environmental objectives under the EU Taxonomy.

The two graphs below show in green the minimum percentage of investments that are aligned with the EU Taxonomy. As there is no appropriate methodology to determine the Taxonomy-alignment of sovereign bonds\*, the first graph shows the Taxonomy alignment in relation to all the investments of the financial product including sovereign bonds, while the second graph shows the Taxonomy alignment only in relation to the investments of the financial product other than sovereign bonds.



#### Does the financial product invest in fossil gas and/or nuclear energy related activities that comply with the EU Taxonomy<sup>1</sup>?

 $<sup>^1</sup>$  Fossil gas and/or nuclear related activities will only comply with the EU Taxonomy where they contribute to limiting climate change ("climate change mitigation") and do not significantly harm any EU Taxonomy objective — see explanatory note in the left hand margin. The full criteria for fossil gas and nuclear energy economic activities that comply with the EU Taxonomy are laid down in Commission Delegated Regulation (EU) 2022/1214.

the best performance.		Yes					
		in fossil gas	in nuclear energy				
	Σ	No					

What is the minimum share of investments in transitional and enabling activities?
 The Fund does not commit to a minimum percentage of investments in transition or enabling activities.



What is the minimum share of sustainable investments with an environmental objective that are not aligned with the EU Taxonomy?

The Fund may make sustainable investments in companies that are considered to contribute to both environmental and social objectives. The Fund does not rank different environmental or social goals and has therefore not specified a minimum share for each goal. However, the Fund has an overall minimum level of sustainable investments of 30 percent.



under the EU Taxonomy.

are

investments with

sustainable



#### What is the minimum share of socially sustainable investments?

The Fund aims to have at least 30 in sustainable investments. The fund currently has no split between environmentally and socially sustainable investments.



What investments are included under "#2 Other", what is their purpose and are there any minimum environmental or social safeguards?

The Fund uses cash and derivatives. Cash is used to manage liquidity and flows, while derivatives may be employed as part of the investment policy to optimize management efficiency. These assets are not subject to environmental or social minimum protection measures.



#### Where can I find more product specific information online?

More product-specific information can be found on the website: <a href="https://www.storebrandfonder.se/in-english">https://www.storebrandfonder.se/in-english</a>

# Information about the **Fund Company**

#### **Fund Company Name**

Storebrand Fonder AB

Organization number: 556397-8922 Visiting Address: Vasagatan 10 Postal Address: 105 39 Stockholm

Headquarters: Stockholm Telephone: +468-614 24 50

The fund company has a license to conduct fund operations in accordance with the Swedish Securities Funds Act (2004:46) since 2009-01-22.

The company was founded 1990-04-26.

#### **Owner and Share Capital**

Storebrand Fonder AB ("Fondbolaget") is to 100 per cent owned by Storebrand Asset Management AS, which in turn is owned by Norwegian Storebrand ASA, which is listed on Oslo Børs. The Management Company has share capital of SEK 1,500,000.

#### **Company Legal Status**

**Limited Company** 

#### **Board of Directors**

Jan Erik Saugestad, CEO Storebrand Asset Management, Chairman of the Board Kristina Ensgård, Board Member Maritha Lindberg, Board Member Peter Lindell, Board Member Sara Thea von Zernichow Sponheim, Storebrand Asset Management, Board Member

#### **Executive management of the Management** Company

Mia Nyberg, CEO Kristian Håkansson, CPO Palle Dahlström, CRO Kristina Trana, HSA Söderqvist, CCO Anna Ronge, COO Johanna Granath, CFO

#### **Auditors**

Öhrlings PricewaterhouseCoopers AB, represented by Yulia Zhuravel Torsgatan 21, 113 97 Stockholm

#### **Remuneration Policy**

The board of Storebrand Fonder has adopted a remuneration policy that is compatible with and promotes sane and efficient risk management.

It is the responsibility of the individual managers to decide on financial remuneration to their employees within the framework of the principles and guidelines established by the Company's Board and Management. The financial compensation shall contribute to attracting, developing and maintaining competent, motivated and focused employees who together contribute to long-term value creation in the Group. Optimal use of financial compensation contributes to creating a culture with clear goals for all employees and with reliable evaluations carried out by managers, where a distinction is made between good and less good performance. The size of the fixed salary shall be based on the employees' performance and assessments of whether they are low, average or high in relation to other employees with comparable positions. Variable remuneration is applied with caution so as not to affect the company's desired risk profile. Before any variable remuneration is paid, the result on which the remuneration is based must be hedged and evaluated (risk adjusted).

Employees in the Management Company's management and control functions only receive fixed remuneration (monthly salary in cash). Other staff can receive compensation for extraordinary work in addition to fixed compensation. The company's remuneration committee consists of the board.

Information about the current remuneration policy is available at storebrandfonder.se. A hard copy of the information is available upon request free.

#### **Outsourcing arrangements**

The fund company has entered into an delegation contract with Storebrand Asset Management AS (Norway) regarding the fund's management and related administration, including risk and performance monitoring and IT operations. This actor also delivers services in marketing and communication to the Fund Company, primarily through its Swedish branch. The fund company purchases services from SPP Pension & Försäkring AB (publ) regarding various staff functions such as personnel administration, law, finance, data protection agents, complaints and certain IT services connected to the web. The fund company

has chosen to instruct an external party to maintain the internal audit function in the company. This assignment is currently held by Ernst & Young AS. Functional responsibility for Compliance has been outsourced to Wesslau Söderqvist Law Firm KB. The fund company has entered into agreements with distributors for the sale and marketing of the company's funds. Current list of distributors and other resellers can be found at storebrandfonder.se.

#### Fund's that Storebrand Fonder AB manage

GodFond Sverige & Världen

Storebrand Europa

Storebrand Global All Countries

Storebrand Japan

Storebrand Sverige

Storebrand USA

Storebrand Emerging Markets

Storebrand Europa Plus

Storebrand Global Plus

Storebrand Emerging Markets Plus

Storebrand Sverige Plus

Storbrand Sverige Småbolag Plus

Storebrand USA Plus

Storebrand Global Low Volatility

Storebrand Global Multifactor

Storebrand Global Solutions

Storebrand FRN Företagsobligation

Storebrand Global Företagsobligation

Storebrand Global Short Corporate Bond

Storebrand Grön Obligation

Storebrand High Yield Företagsobligation

Storebrand Kortränta

Storebrand Obligation

SPP Generation 40-tal

SPP Generation 50-tal

SPP Generation 60-tal

SPP Generation 70-tal

SPP Generation 80-tal

SPP Mix 20

SPP Mix 50

SPP Mix 80

SPP Mix 100

#### Marketing of fund units outside of Sweden

Funds managed by Storebrand Fonder may be marketed in other countries as follows:

#### Norway

Storebrand Emerging Markets

Storebrand Emerging Markets Plus

Storebrand Europa

Storebrand Europa Plus

Storebrand Global Företagsobligation

Storebrand Global Low Volatility

Storebrand Global Plus

Storebrand Japan

Storebrand Sverige

Storebrand Sverige Plus

Storebrand Sverige Småbolag Plus

Storebrand USA

Storebrand USA Plus

#### **Finland**

Storebrand Emerging Markets

Storebrand Emerging Markets Plus

Storebrand Europa

Storebrand Europa Plus

Storebrand Global All Countries

Storebrand Global Företagsobligation

Storebrand Global Low Volatility

Storebrand Global Multifactor

Storebrand Global Plus

Storebrand Global Solutions

Storebrand Japan

Storebrand USA

Storebrand USA Plus

#### Island

Storebrand Emerging Markets

Storebrand Emerging Markets Plus

Storebrand Europa

Storebrand Europa Plus

Storebrand Global All Countries

Storebrand Global Plus

Storebrand Global Solutions

Storebrand Japan

Storebrand USA

Storebrand USA Plus

The fund company has concluded an agreement with retailers in the countries where certain funds are marketed. These retailers assist the customers with all information regarding sales/redemptions and information regarding the funds.

#### **Depositary**

J.P. Morgan SE, Stockholm Bank branch. Organization number: 516406-1110

Address: Hamngatan 15, 111 47 Stockholm

J.P. Morgan SE, Stockholm Bank branch is a full range branch which is supervised by Finansinspektionen with regard to depositary institute operations.

J.P. Morgan SE is headquartered and registered in Germany and is supervised by the European Central Bank (ECB). The depositary 's main task is to store the asset's included in the fund and enforce the fund company's decisions regarding the fund. The depositary shall act independently of the fund company and solely in the common interest of the unit holders.

The depositary shall also check that the decisions made by the fund company are not in conflict with the Swedish Securities Funds Act and the fund rules for the fund.

The depositary is independent of the fund company and no conflicts of interest can be considered to exist between the parties.

J.P. Morgan in its role as a depositary may from time to time engage other customers, funds or other external companies for custody of securities and related services. J.P. Morgan Chase Group is an international banking group with a broad field of activity, which means that conflicts of interest may arise from time to time between the depositary and the companies to which custody has been delegated. Such a company may, for example, be a related company to J.P. Morgan that offers a product or service to a fund and at the same time has financial or business interests in those products or services. The company may also be a related company to J.P. Morgan that receives compensation for other products or services related to custody of securities, such as currency exchange or securities lending. If conflicts of interest arise, the depositary must always fulfill its obligations under applicable law and act exclusively in the common interest of the unit holders.

The depositary has delegated the custody of certain securities to companies within J.P. Morgan's network of depositary banks. Updated information on the depositary's identity, a description of its tasks and conflicts of

interest that may arise, a description of custody functions delegated by the depositary, the list of contractors and their possible sub-delegation and any conflicts of interest that may arise as a result of such delegation can be obtained.

#### The funds legal status

All of the company's funds are mutual funds and registered in Sweden.

#### Legal status of a fund

The assets of a mutual fund are invested in securities and are jointly owned by the fund's unit holders, ie those who have made deposits in the fund. All units in a mutual fund are equally large and carry an equal right to the property included in the fund, and the value of a fund unit is determined taking into account the conditions associated with each unit class. Unitholders can redeem and transfer the units in a mutual fund.

A fund is managed by a fund company, which represents the fund unit holders in all legal and financial matters concerning a fund. The assets are stored by the depositary J.P. Morgan SE, Stockholm Bank branch. A fund is not a legal entity, but its own tax subject. This means, among other things, that it cannot acquire rights or assume obligations. Property that is part of a fund cannot be seized. A fund unit is a right to such a large share of the fund that corresponds to its net assets divided by the number of outstanding units.

#### Following cut-off times apply:

Fund	Cut-off time	Other conditions
Storebrand Emerging Markets Storebrand Emerging Markets Plus Storebrand Japan	13.30 CET The banking day before	To receive today's NAV a request for subscription or redemption must have been received by the Fund Company no later than 13.30 on the previous banking day.
Storebrand Sverige Storebrand Sverige Plus Storebrand Sverige Småbolag Plus	13.30 CET	To receive today's NAV, a request for subscription or redemption must have been received by the Fund Company no later than 13.30 on the same banking day and 12:00 on half banking days.
SPP Generation 40-tal SPP Generation 50-tal Storebrand FRN Företagsobligation Storebrand Grön Obligation Storebrand High Yield Företagsobligation Storebrand Kortränta Storebrand Obligation	13.30 CET	To receive today's exchange rate, the request subscription or redemption must have been received by the Fund Company no later than 13.30 on the same banking day and 11.00 on half banking days.
SPP Mix 20 SPP Mix 50 SPP Mix 80 SPP Mix 100	12.00 CET	To receive today's price, the request for subscription or redemption must have been received by the Fund Company no later than 12.00 on the same banking day.
Other Funds	13.30 CET	To receive today's exchange rate, a request for subscription or redemption must have been received by the Fund Company no later than 13.30 on the same banking day.

#### Register of unit holders

The fund company keeps a register of all unit holders and their holdings of units.

#### Open a fund savings

If you want to save in one of our funds, you can easily open a fund account with us. Log in to storebrandfonder. se with the help of BankID and choose to open a fund account. With BankID, you get easy access to our Internet service and can exchange, buy and sell funds. You also get an overall picture of your savings with us.

If you do not have a BankID, you must fill in the form "Registration of a new customer in Storebrand Fonder", then print and send it by letter to us. If you do not have the opportunity to print, you can contact us and we will mail the form to your home. You can reach us via e-mail: info@ storebrandfonder.se or telephone: 08-614 24 50. On the website you will also find fact sheets (Basic facts for in-

#### The fund's bankgiro number

Fund	Bankgiro number
GodFond Sverige & Världen A	522-2997
Storebrand Europa A	357-9885
Storebrand Global All Countries A	357-9935
Storebrand Japan A	357-9950
Storebrand Sverige A	357-9802
Storebrand USA A	358-0214
Storebrand Emerging Markets A	206-5522
Storebrand Global Low Volatility A	288-0110
Storebrand Global Multifactor A	5295-8808
Storebrand Global Solutions A	882-2819
Storebrand Emerging Markets Plus A	397-5042
Storebrand Europa Plus A	5246-7768
Storebrand Global Plus A	397-6693
Storebrand Sverige Plus A	243-2565
Storebrand Sverige Småbolag Plus A	5539-2823
Storebrand USA Plus A	5820-0569
Storebrand FRN Företagsobligation A	882-2801
Storebrand Global Företagsobligation A	267-5528
Storebrand Global Short Corporate Bond	256-4425
Storebrand Grön Obligation A	367-2466
Storebrand High Yield Företagsobligation A	5457-1393
Storebrand Kortränta A	358-0024
Storebrand Obligation A	357-9992
SPP Generation 40-tal	358-0263
SPP Generation 50-tal	358-0396
SPP Generation 60-tal	358-0446
SPP Generation 70-tal	358-0511
SPP Generation 80-tal	358-0545

vestors, KIID) for each fund with information about, among other things, the fund's investment focus and risk. You will also find the fund's sustainability profile, fund regulations and additional information on fund savings.

The fund company has a legal obligation to check the identity of all customers who want to invest in a fund. If the application is not completely completed, if all the information requested is not attached or if the Fund Company cannot satisfactorily identify you as a customer, we cannot invest the money in the selected fund. There is a special application form for legal entities.

#### **Subscription and redemption**

Subscription and redemption of fund units can be made every banking day and take place at that day's unit price. The funds are normally open for trading every banking day unless the most important market or markets in which the funds invest are closed or if something extraordinary has occurred which means that the Fund Company cannot ensure the unit holders' common interest.

As a customer, you can make your own deposits or register regular transfers. When purchasing fund units, a written, except when using electronic communication, and personally signed order must be submitted to the Fund Company. A request for purchases received before the fund's cutoff time is carried out at the current share price. In order for a purchase request to carried out, the purchase payment must also be deposited in the fund's bank account before the fund's maturity. If special terms for trading have been agreed in writing with the Fund Company, fund units may under certain conditions be issued even if no payment has been made to the Fund. The cut-off time may be brought forward to the days when the stock exchange or marketplace closes earlier than normal.

Upon redemption or exchange of fund units, a written, in addition to the use of electronic communication, self-signed order must be submitted to the Fund Company. A request for a redemption that is received before the fund's cut-off time is handled at the current unit price. If a redemption order is received after the fund's cut-off time, the redemption is carried out at the next banking day's share price. Payment is made to the customer's bank account. When redeem fund units, a settlement date normally applies, which means that the money is transferred to the customer's bank account on the first banking day after the transaction has been completed.

Confirmation of subscription and redemption of fund units is sent to the customer after the transaction has been completed. Regular monthly savings, by direct debit or equivalent, will be confirmed in writing every six months. If the value of the redemption order is large and the fund

does not have sufficient cash available for disbursement of the sales proceeds, it may in some cases mean several payment days before the money is deposited in the customer's bank. If a request for redemption of a fund unit has been received by the Fund Company on a day that is not on a banking day or when the fund is closed for trading for other reasons, and after the current cut-off time, trading is normally postponed to the next following banking day.

Information about trading on special days can be found at storebrandfonder.se. The valuation of the fund takes place after the cut-off time, which means that the price is always unknown at the time an order is placed.

#### **Calculation of Net Asset Value**

Valuation of each fund's holdings and calculation of the unit value (fund price) is made every banking day. This unit value is called NAV, Net Asset Value, and refers to the market value of the fund's assets after deduction of total management costs divided by the number of fund units. The NAV course is the course at which you can buy and sell fund units in our funds and is the one that is reported in newspapers and on storebrandfonder.se.

#### **Time of Calculation**

Valuation of securities and other financial instruments is based on the most recent price of each instrument, in other words, the fund's unit price is calculated based on most recent prices.

#### **Annual Report, Half-Year Report and Cost Report**

The funds' annual reports and half-yearly reports are available on storebrandfonder.se and are sent home free of charge to the unit holders who request it. The request is made orally or in writing to the fund company.

The reports have been prepared in accordance with the Swedish Securities Funds Act (2004: 46) and the Swedish Financial Supervisory Authority's regulations and are in line with the recommendations for reporting mutual funds.

The recommendations have been prepared by Fondbolagens Förening after consultation with the Swedish Financial Supervisory Authority's. In the latest annual report, you will find information on each fund's historical development, fund assets, number of units, dividend and total return for each fund. There is also information on how much the fund paid in compensation to, among others, the fund company, to the depositary and to the supervisory authority (Finansinspektionen).

The annual report contains a summary of the transactions made during the year, how many shares there are, the value of the shares and information for the declaration. The annual report also states how much, expressed in kronor, it cost to invest in the fund, total cost share.

# Fees and expenses

#### **Management Fee**

The fund pays a fee to the Fund Company for the fund's management, management fee. The management fee covers the Fund Company's costs for management, marketing, sales, administration, accounting, auditing and record keeping. The management fee, which is fixed, is charged on an ongoing basis with a 365 part per day.

#### **Depositary and supervision**

In addition to the management fee, the fund pays a fee to the depositary and for supervision. These costs are charged to the fund at the time they arise.

#### Other Expenses

The fund pays commissions and other costs for the fund's securities trading, such as transaction, delivery, interest costs and tax. These other costs are charged to the fund at the time they arise.

#### **Annual Fee**

The fund's fact sheet uses the term annual fee. The annual fee shows the fund's total operating costs, which includes the management fee, the cost of custody (to the depositary) and the cost of supervision (to the Swedish Financial Supervisory Authority). The management fee is charged on an ongoing basis with a 365 part per day. Other costs are charged to the fund at the time they arise.

Management costs, depositary costs and supervision costs as well as other costs are deducted when the funds' rates and performance are reported on storebrandfonder.se.

Information on the size of remuneration paid to the fund company and the depositary as well as the supervisory authority, as well as on the funds' results and development, can be found in the funds' annual report and halfyear report, which are available at storebrandfonder.se.

#### Applicable and maximum fees and costs

The maximum fees a fund may charge are regulated in the fund's fund rules.

The current management fee, including the fee for depositary and supervision, Annual fee, is the actual fee that you as a unit holder may pay to invest in the fund. In our funds, we do not charge a subscription or redemption fee.

It also shows management costs, including fees for depositary and supervision, Annual fee (applicable), which is the fee that you as a unit holder pay to invest in the fund. We also show what the highest fee is that the fund has the opportunity to charge according to its fund rules. If a change in the fees is to take place, all unit holders are always notified in advance.

#### Current and maximum management fees and costs

	Management Fee	Management Cost including fee for custody and supervision	Management Cost including fee for custody and supervision (Annual)		
	Current	Current	Maximum		
GodFond Sverige & Världen A	0.85%	0.86%	0.95%		
GodFond Sverige & Världen B	0.40%	0.41%	0.50%		
Storebrand Europa A, B	0.20%	0.21%	0.30%		
Storebrand Europa C, D	0.10%	0.11%	0.20%		
Storebrand Global All Countries A, B	0.30%	0.31%	0.40%		
Storebrand Global All Countries C, D	0.15%	0.16%	0.25%		
Storebrand Japan A, B	0.20%	0.21%	0.30%		
Storebrand Japan C, D	0.10%	0.11%	0.20%		
Storebrand Sverige A, B	0.20%	0.20%	0.30%		
Storebrand Sverige C, D	0.10%	0.10%	0.20%		
Storebrand USA A, B	0.20%	0.20%	0.30%		
Storebrand USA C, D	0.10%	0.10%	0.20%		
Storebrand Emerging Markets A, B	0.40%	0.42%	0.60%		
Storebrand Emerging Markets C, D	0.20%	0.22%	0.40%		
Storebrand Global Low Volatility A, B	0.70%	0.71%	0.80%		
Storebrand Global Low Volatility C, D	0.60%	0.61%	0.70%		
Storebrand Global Multifactor A, B	0.75%	0.76%	0.85%		
Storebrand Global Multifactor C, D	0.60%	0.61%	0.70%		
Storebrand Global Solutions A, B	0.75%	0.76%	0.85%		
Storebrand Global Solutions C, D	0.60%	0.61%	0.70%		
Storebrand Emerging Markets Plus A, B	0.50%	0.52%	0.70%		
Storebrand Emerging Markets Plus C, D	0.40%	0.42%	0.60%		
Storebrand Europa Plus A, B	0.40%	0.42%	0.50%		
Storebrand Europa Plus C, D	0.30%	0.32%	0.40%		
Storebrand Global Plus A, B	0.40%	0.41%	0.50%		
Storebrand Global Plus C, D	0.30%	0.31%	0.40%		
Storebrand Sverige Plus A, B	0.30%	0.30%	0.40%		
Storebrand Sverige Plus C, D	0.20%	0.20%	0.30%		
Storebrand Sverige Småbolag Plus A, B	0.50%	0.51%	0.60%		
Storebrand Sverige Småbolag Plus C, D	0.40%	0.41%	0.50%		
Storebrand USA Plus A, B	0.40%	0.41%	0.50%		
Storebrand USA Plus C, D	0.30%	0.41%	0.40%		
Storebrand FRN Företagsobligation A, B	0.40%	0.41%	0.50%		
Storebrand FRN Företagsobligation C, D	0.40%	0.41%	0.30%		
Storebrand Global Företagsobligation A, B					
	0.50%	0.51%	0.60%		
Storebrand Global Företagsobligation C, D	0.30%	0.31%	0.40%		
Storebrand Global Short Corporate Bond A, B	0.50%	0.50%	0.60%		
Storebrand Global Short Corporate Bond C, D	0.30%	0.30%	0.40%		
Storebrand Grön Obligation A, B	0.30%	0.31%	0.40%		
Storebrand Grön Obligation C, D	0.20%	0.21%	0.30%		
Storebrand High Yield Företagsobligation A, B	0.50%	0.51%	0.60%		
Storebrand High Yield Företagsobligation C, D	0.30%	0.31%	0.40%		
Storebrand Kortränta A, B	0.20%	0.21%	0.30%		
Storebrand Kortränta C, D	0.10%	0.11%	0.20%		
Storebrand Obligation A, B	0.20%	0.21%	0.30%		
Storebrand Obligation C, D	0.10%	0.11%	0.20%		
SPP Generation 40-tal	0.40%	0.41%	0.50%		
SPP Generation 50-tal	0.40%	0.41%	0.50%		
SPP Generation 60-tal	0.40%	0.41%	0.50%		
SPP Generation 70–tal	0.40%	0.41%	0.50%		
SPP Generation 80-tal	0.40%	0.41%	0.50%		
SPP Mix 20*	0.60%	0.61%	0.80%		
SPP Mix 50*	0.70%	0.71%	0.90%		
SPP Mix 80*	0.79%	0.80%	1.00%		
SPP Mix 100*	0.79%	0.81%	1.00%		

<sup>\*</sup> The fund has the opportunity to invest a larger part in the underlying funds. Management fees in underlying funds may not exceed 2 percent of the annual fixed management fee. In the case of investments in underlying funds, the Fund Company reimburses the fund in full with an amount corresponding to the fixed management fee in the underlying funds. If an underlying fund has a performance-based fee, this fee is not reimbursed by the fund company.

At present, no fee is charged for the transfer and pledging of fund units.

#### Compilation of tracking error in the funds

GodFond Sverige & VarIden         0.7%         0.9%         1.3%         1.2%         1.0%         0.9%         0.9%         0.7%         0.7%         0.4%           SPP Generation 40-tal         0.4%         0.8%         0.9%         0.9%         0.9%         0.5%         0.5%         0.5%         0.5%         0.7%         0.7%         0.6%         0.6%         0.6%         0.6%         0.6%         0.6%         0.5%         0.9%         0.9%         0.9%         0.0%         0.6%         0.6%         0.5%         0.9%         0.9%         0.7%         0.6%         0.6%         0.5%         0.9%         0.9%         0.7%         0.6%         0.6%         0.5%         0.9%         0.9%         0.7%         0.6%         0.6%         0.6%         0.6%         0.6%         0.6%         0.9%         0.9%         0.9%         0.9%         0.9%         0.9%         0.9%         0.9%         0.9%         0.9%         0.9%         0.9%         0.0%         0.6%         0.6%         0.6%         0.6%         0.6%         0.6%         0.6%         0.9%         0.9%         0.9%         0.9%         0.9%         0.9%         0.0%         0.0%         0.9%         0.9%         0.7%         0.0% <th></th> <th>2024</th> <th>2023</th> <th>2022</th> <th>2021</th> <th>2020</th> <th>2019</th> <th>2018</th> <th>2017</th> <th>2016</th> <th>2015</th>		2024	2023	2022	2021	2020	2019	2018	2017	2016	2015
SPP Generation 50-tal         0.6%         0.9%         0.9%         0.9%         0.0%         0.6%         0.6%         0.6%         0.9%         0.9%           SPP Generation 60-tal         0.7%         1.1%         1.2%         0.9%         0.7%         0.6%         0.6%         0.5%         0.9%         0.9%           SPP Generation 70-tal         0.8%         1.1%         1.2%         1.0%         0.7%         0.6%         0.6%         0.4%         0.9%         0.9%           SPP Generation 80-tal         0.8%         1.1%         1.2%         1.0%         1.6%         1.3%         0.9%         0.6%         0.7%         0.5%         0.8%         0.9%           SPP Mix 100         1.7%         1.6%         1.6%         1.5%         0.6%         0.7%         0.7%         0.6%         1.0         1.5         1.5%         1.3%         0.9%         0.6%         0.6%         1.0         1.5         1.5%         1.3%         0.9%         0.6%         0.6%         0.6%         0.6%         0.6%         0.6%         0.6%         0.6%         0.5%         0.5%         0.5%         0.5%         0.5%         0.5%         0.5%         0.5%         0.5%         0.5%         0.5% </td <td>GodFond Sverige &amp; Världen</td> <td>0.7%</td> <td>0.9%</td> <td>1.3%</td> <td>1.2%</td> <td>1.0%</td> <td>0.9%</td> <td>0.9%</td> <td>0.7%</td> <td>0.7%</td> <td>0.4%</td>	GodFond Sverige & Världen	0.7%	0.9%	1.3%	1.2%	1.0%	0.9%	0.9%	0.7%	0.7%	0.4%
SPP Generation 60-tal         0.7%         1.1%         1.2%         0.9%         0.7%         0.6%         0.5%         0.9%         0.9%           SPP Generation 70-tal         0.8%         1.1%         1.3%         0.9%         0.7%         0.6%         0.6%         0.4%         0.9%         0.9%           SPP Generation 80-tal         0.8%         1.1%         1.2%         1.0%         0.7%         0.6%         0.7%         0.5%         0.8%         0.9%           SPP Mix 100         1.7%         1.7%         1.6%         1.6%         1.3%         0.9%         0.8%         1.0%         1.0           SPP Mix 20         1.1%         1.7%         1.6%         1.8%         1.7%         0.7%         0.8%         0.6%         1.0           SPP Mix 80         1.1%         1.6%         1.5%         1.3%         1.2%         0.8%         0.9%         0.6%         0.5%         0.5%           Storebrand Europa         1.3%         1.8%         1.3%         1.3%         1.3%         0.8%         0.6%         0.5%         0.5%           Storebrand Europa Plus         1.9%         1.2%         1.8%         1.5%         1.4%         0.9%         0.6%         0.5%	SPP Generation 40-tal	0.4%	0.8%	0.9%	0.9%	0.8%	0.5%	0.5%	0.5%	0.8%	0.7%
SPP Generation 70-tal         0.8%         1.1%         1.3%         0.9%         0.7%         0.6%         0.4%         0.9%         0.9%           SPP Generation 80-tal         0.8%         1.1%         1.2%         1.0%         0.7%         0.6%         0.7%         0.5%         0.8%         0.9%           SPP Mix 100         1.7%         1.6%         1.6%         1.3%         0.9%         0.8%         1.0%         -         -         -         -         -         -         -         -         -         -         -         -         -         -         -         -         -         -         -         -         -         -         -         -         -         -         -         -         -         -         -         -         -         -         -         -         -         -         -         -         -         -         -         -         -         -         -         -         -         -         -         -         -         -         -         -         -         -         -         -         -         -         -         -         -         -         -         -         -	SPP Generation 50-tal	0.6%	0.9%	0.9%	0.9%	0.9%	0.6%	0.6%	0.6%	0.9%	0.8%
SPP Generation 80-tal         0.8%         1.1%         1.2%         1.0%         0.7%         0.6%         0.7%         0.5%         0.8%         0.9%           SPP Mix 100         1.7%         1.7%         1.6%         1.6%         1.3%         0.9%         0.8%         1.0%         -         -           SPP Mix 20         1.0%         1.8%         1.7%         2.6%         2.6%         0.7%         0.6%         -         -           SPP Mix 50         1.1%         1.7%         1.6%         1.8%         1.7%         0.7%         0.8%         0.6%         -         -           Storebrand Europa         1.3%         1.8%         1.3%         1.3%         1.2%         0.8%         0.9%         0.6%         -         -           Storebrand Europa         1.3%         1.8%         1.3%         1.3%         1.3%         0.8%         0.9%         0.6%         0.5%         0.5%           Storebrand Europa         1.3%         1.8%         1.3%         1.4%         0.9%         1.1%         1.0%         0.6%         0.5%         0.5%           Storebrand Europa Plus         1.8%         1.2%         1.8%         1.6%         1.6%         1.6%	SPP Generation 60-tal	0.7%	1.1%	1.2%	0.9%	0.7%	0.6%	0.6%	0.5%	0.9%	0.9%
SPP Mix 100         1.7%         1.7%         1.6%         1.6%         1.3%         0.9%         0.8%         1.0%         -         -           SPP Mix 20         1.0%         1.8%         1.7%         2.6%         2.6%         0.7%         0.7%         0.6%         -         -           SPP Mix 50         1.1%         1.7%         1.6%         1.8%         1.7%         0.7%         0.8%         0.6%         -         -           SPP Mix 80         1.2%         1.6%         1.5%         1.3%         1.2%         0.8%         0.9%         0.6%         -         -           Storebrand Europa         1.3%         1.8%         1.3%         1.3%         0.8%         0.6%         0.5%         0.5%           Storebrand Europa Plus         1.9%         2.2%         1.8%         1.5%         1.4%         -         -         -         -         -         -         -         -         -         -         -         -         -         -         -         -         -         -         -         -         -         -         -         -         -         -         -         -         -         -         -         -	SPP Generation 70-tal	0.8%	1.1%	1.3%	0.9%	0.7%	0.6%	0.6%	0.4%	0.9%	0.9%
SPP Mix 20         1.0%         1.8%         1.7%         2.6%         2.6%         0.7%         0.0%         -         -           SPP Mix 50         1.1%         1.7%         1.6%         1.8%         1.7%         0.7%         0.8%         0.6%         -         -           SPP Mix 80         1.2%         1.6%         1.5%         1.3%         1.2%         0.8%         0.0%         0.6%         -         -           Storebrand Europa         1.3%         1.8%         1.3%         1.3%         0.8%         0.6%         0.5%         0.5%           Storebrand Europa Plus         1.9%         2.2%         1.8%         1.4%         0.9%         1.1%         1.0%         0.7%         0.5%           Storebrand Emerging Markets         1.4%         1.7%         1.8%         1.4%         0.9%         1.1%         1.0%         0.7%         0.9%         1.1%           Storebrand Emerging Markets Plus         1.8%         2.2%         2.3%         1.6%         1.7%         1.8%         -         -         -         -         -         -         -         -         -         -         -         -         -         -         -         -         - <td>SPP Generation 80-tal</td> <td>0.8%</td> <td>1.1%</td> <td>1.2%</td> <td>1.0%</td> <td>0.7%</td> <td>0.6%</td> <td>0.7%</td> <td>0.5%</td> <td>0.8%</td> <td>0.9%</td>	SPP Generation 80-tal	0.8%	1.1%	1.2%	1.0%	0.7%	0.6%	0.7%	0.5%	0.8%	0.9%
SPP Mix 50         1.1%         1.7%         1.6%         1.8%         1.7%         0.7%         0.8%         0.6%         -         -           SPP Mix 80         1.2%         1.6%         1.5%         1.3%         1.2%         0.8%         0.9%         0.6%         -         -           Storebrand Europa         1.3%         1.8%         1.3%         1.3%         0.8%         0.6%         0.5%         0.5%           Storebrand Europa Plus         1.9%         2.2%         1.8%         1.5%         1.4%         -         -         -         -         -         -         -         -         -         -         -         -         -         -         -         -         -         -         -         -         -         -         -         -         -         -         -         -         -         -         -         -         -         -         -         -         -         -         -         -         -         -         -         -         -         -         -         -         -         -         -         -         -         -         -         -         -         -         -	SPP Mix 100	1.7%	1.7%	1.6%	1.6%	1.3%	0.9%	0.8%	1.0%	_	_
SPP Mix 80         1.2%         1.6%         1.5%         1.3%         1.2%         0.8%         0.9%         0.6%         -         -           Storebrand Europa         1.3%         1.8%         1.3%         1.3%         1.3%         0.8%         0.6%         0.5%         0.5%         0.5%           Storebrand Europa Plus         1.9%         2.2%         1.8%         1.5%         1.4%         -         -         -         -         -         -         -         -         -         -         -         -         -         -         -         -         -         -         -         -         -         -         -         -         -         -         -         -         -         -         -         -         -         -         -         -         -         -         -         -         -         -         -         -         -         -         -         -         -         -         -         -         -         -         -         -         -         -         -         -         -         -         -         -         -         -         -         -         -         -         -	SPP Mix 20	1.0%	1.8%	1.7%	2.6%	2.6%	0.7%	0.7%	0.6%	_	-
Storebrand Europa   1.3%   1.8%   1.3%   1.3%   1.3%   0.8%   0.6%   0.5%   0.5%   0.5%	SPP Mix 50	1.1%	1.7%	1.6%	1.8%	1.7%	0.7%	0.8%	0.6%	_	-
Storebrand Europa Plus   1.9%   2.2%   1.8%   1.5%   1.4%   -   -   -   -   -   -   -	SPP Mix 80	1.2%	1.6%	1.5%	1.3%	1.2%	0.8%	0.9%	0.6%	_	-
Storebrand Emerging Markets	Storebrand Europa	1.3%	1.8%	1.3%	1.3%	1.3%	0.8%	0.6%	0.5%	0.5%	0.5%
Storebrand Emerging Markets Plus         1.8%         2.2%         2.3%         1.8%         1.6%         1.7%         1.8%         -         -         -           Storebrand FRN Företagsobligation         0.7%         1.3%         1.1%         2.2%         2.3%         0.7%         0.5%         0.6%         0.7%         0.5%           Storebrand Global All Countries         1.0%         1.2%         1.1%         0.9%         0.7%         0.4%         0.4%         0.3%         0.4%         0.4%           Storebrand Global Företagsobligation         0.3%         0.5%         0.5%         0.5%         -         -         -         -         -         -         -         -         -         -         -         -         -         -         -         -         -         -         -         -         -         -         -         -         -         -         -         -         -         -         -         -         -         -         -         -         -         -         -         -         -         -         -         -         -         -         -         -         -         -         -         -         -         -         <	Storebrand Europa Plus	1.9%	2.2%	1.8%	1.5%	1.4%	_	_	_	_	-
Storebrand FRN Företagsobligation         0.7%         1.3%         1.1%         2.2%         2.3%         0.7%         0.6%         0.7%         0.5%           Storebrand Global All Countries         1.0%         1.2%         1.1%         0.9%         0.7%         0.4%         0.4%         0.3%         0.4%         0.4%           Storebrand Global Företagsobligation         0.3%         0.5%         0.5%         0.5%         0.5%         -         -         -         -         -         -         -         -         -         -         -         -         -         -         -         -         -         -         -         -         -         -         -         -         -         -         -         -         -         -         -         -         -         -         -         -         -         -         -         -         -         -         -         -         -         -         -         -         -         -         -         -         -         -         -         -         -         -         -         -         -         -         -         -         -         -         -         -         -	Storebrand Emerging Markets	1.4%	1.7%	1.8%	1.4%	0.9%	1.1%	1.0%	0.7%	0.9%	1.1%
Storebrand Global All Countries         1.0%         1.2%         1.1%         0.9%         0.7%         0.4%         0.3%         0.4%         0.4%           Storebrand Global Företagsobligation         0.3%         0.5%         0.5%         0.5%         0.5%         -         -         -         -         -         -         -         -         -         -         -         -         -         -         -         -         -         -         -         -         -         -         -         -         -         -         -         -         -         -         -         -         -         -         -         -         -         -         -         -         -         -         -         -         -         -         -         -         -         -         -         -         -         -         -         -         -         -         -         -         -         -         -         -         -         -         -         -         -         -         -         -         -         -         -         -         -         -         -         -         -         -         -         -         <	Storebrand Emerging Markets Plus	1.8%	2.2%	2.3%	1.8%	1.6%	1.7%	1.8%	_	_	-
Storebrand Global Företagsobligation         0.3%         0.5%         0.5%         0.5%         0.5%         -         -         -         -         -         -         -         -         -         -         -         -         -         -         -         -         -         -         -         -         -         -         -         -         -         -         -         -         -         -         -         -         -         -         -         -         -         -         -         -         -         -         -         -         -         -         -         -         -         -         -         -         -         -         -         -         -         -         -         -         -         -         -         -         -         -         -         -         -         -         -         -         -         -         -         -         -         -         -         -         -         -         -         -         -         -         -         -         -         -         -         -         -         -         -         -         -         -         <	Storebrand FRN Företagsobligation	0.7%	1.3%	1.1%	2.2%	2.3%	0.7%	0.5%	0.6%	0.7%	0.5%
Storebrand Global Low Volatility         6.8%         9.8%         8.7%         6.4%         5.9%         5.0%         4.1%         4.7%         4.9%         3.6%           Storebrand Global Multifactor         4.4%         4.7%         5.4%         7.0%         5.5%         -         -         -         -         -         -         -         -         -         -         -         -         -         -         -         -         -         -         -         -         -         -         -         -         -         -         -         -         -         -         -         -         -         -         -         -         -         -         -         -         -         -         -         -         -         -         -         -         -         -         -         -         -         -         -         -         -         -         -         -         -         -         -         -         -         -         -         -         -         -         -         -         -         -         -         -         -         -         -         -         -         -         -	Storebrand Global All Countries	1.0%	1.2%	1.1%	0.9%	0.7%	0.4%	0.4%	0.3%	0.4%	0.4%
Storebrand Global Multifactor         4.4%         4.7%         5.4%         7.0%         5.5%         -         -         -         -         -         -         -         -         -         -         -         -         -         -         -         -         -         -         -         -         -         -         -         -         -         -         -         -         -         -         -         -         -         -         -         -         -         -         -         -         -         -         -         -         -         -         -         -         -         -         -         -         -         -         -         -         -         -         -         -         -         -         -         -         -         -         -         -         -         -         -         -         -         -         -         -         -         -         -         -         -         -         -         -         -         -         -         -         -         -         -         -         -         -         -         -         -         -         - <td>Storebrand Global Företagsobligation</td> <td>0.3%</td> <td>0.5%</td> <td>0.5%</td> <td>0.5%</td> <td>0.5%</td> <td>_</td> <td>_</td> <td>_</td> <td>_</td> <td>-</td>	Storebrand Global Företagsobligation	0.3%	0.5%	0.5%	0.5%	0.5%	_	_	_	_	-
Storebrand Global Plus         1.6%         1.8%         1.6%         1.2%         1.0%         1.4%         1.3%         -         -         -         -         -         -         -         -         -         -         -         -         -         -         -         -         -         -         -         -         -         -         -         -         -         -         -         -         -         -         -         -         -         -         -         -         -         -         -         -         -         -         -         -         -         -         -         -         -         -         -         -         -         -         -         -         -         -         -         -         -         -         -         -         -         -         -         -         -         -         -         -         -         -         -         -         -         -         -         -         -         -         -         -         -         -         -         -         -         -         -         -         -         -         -         -         - <td>Storebrand Global Low Volatility</td> <td>6.8%</td> <td>9.8%</td> <td>8.7%</td> <td>6.4%</td> <td>5.9%</td> <td>5.0%</td> <td>4.1%</td> <td>4.7%</td> <td>4.9%</td> <td>3.6%</td>	Storebrand Global Low Volatility	6.8%	9.8%	8.7%	6.4%	5.9%	5.0%	4.1%	4.7%	4.9%	3.6%
Storebrand Global Short Corporate Bond         -         -         -         -         -         -         -         -         -         -         -         -         -         -         -         -         -         -         -         -         -         -         -         -         -         -         -         -         -         -         -         -         -         -         -         -         -         -         -         -         -         -         -         -         -         -         -         -         -         -         -         -         -         -         -         -         -         -         -         -         -         -         -         -         -         -         -         -         -         -         -         -         -         -         -         -         -         -         -         -         -         -         -         -         -         -         -         -         -         -         -         -         -         -         -         -         -         -         -         -         -         -         -         -	Storebrand Global Multifactor	4.4%	4.7%	5.4%	7.0%	5.5%	_	_	_	_	-
Storebrand Global Solutions         7.7%         6.7%         7.0%         8.6%         6.4%         3.8%         3.8%         2.8%         3.1%         3.1%           Storebrand Grön Obligation         0.8%         1.2%         0.9%         1.7%         1.7%         0.5%         0.5%         0.5%         -         -           Storebrand High Yield Företagsobligation         -         -         -         -         -         -         -         -         -         -         -         -         -         -         -         -         -         -         -         -         -         -         -         -         -         -         -         -         -         -         -         -         -         -         -         -         -         -         -         -         -         -         -         -         -         -         -         -         -         -         -         -         -         -         -         -         -         -         -         -         -         -         -         -         -         -         -         -         -         -         -         -         -         - <t< td=""><td>Storebrand Global Plus</td><td>1.6%</td><td>1.8%</td><td>1.6%</td><td>1.2%</td><td>1.0%</td><td>1.4%</td><td>1.3%</td><td>_</td><td>_</td><td>-</td></t<>	Storebrand Global Plus	1.6%	1.8%	1.6%	1.2%	1.0%	1.4%	1.3%	_	_	-
Storebrand Grön Obligation         0.8%         1.2%         0.9%         1.7%         1.7%         0.5%         0.5%         0.5%         -         -           Storebrand High Yield Företagsobligation         -         -         -         -         -         -         -         -         -         -         -         -         -         -         -         -         -         -         -         -         -         -         -         -         -         -         -         -         -         -         -         -         -         -         -         -         -         -         -         -         -         -         -         -         -         -         -         -         -         -         -         -         -         -         -         -         -         -         -         -         -         -         -         -         -         -         -         -         -         -         -         -         -         0.6%         0.5%         0.4%         0.5%         0.5%         0.4%         0.5%         0.5%         0.5%         0.5%         0.5%         0.5%         0.5%         0.5%	Storebrand Global Short Corporate Bond	_	_	_	_	_	_	_	_	_	-
Storebrand High Yield Företagsobligation         -         -         -         -         -         -         -         -         -         -         -         -         -         -         -         -         -         -         -         -         -         -         -         -         -         -         -         -         -         -         -         -         -         -         -         -         -         -         -         -         -         -         -         -         -         -         -         -         -         -         -         -         -         -         -         -         -         -         -         -         -         -         -         -         -         -         -         -         -         -         -         -         -         -         -         -         -         -         -         -         -         -         -         -         -         -         -         -         -         -         -         -         -         -         -         -         -         -         -         -         -         -         -         -	Storebrand Global Solutions	7.7%	6.7%	7.0%	8.6%	6.4%	3.8%	3.8%	2.8%	3.1%	3.1%
Storebrand Japan         1.0%         1.0%         0.9%         0.6%         0.8%         0.7%         0.4%         0.6%         0.6%         0.5%           Storebrand Kortränta         0.1%         0.2%         0.2%         0.3%         0.3%         0.1%         0.1%         0.1%         0.1%         0.1%         0.1%         0.1%         0.1%         0.1%         0.1%         0.1%         0.1%         0.1%         0.1%         0.1%         0.1%         0.1%         0.1%         0.1%         0.1%         0.1%         0.1%         0.1%         0.1%         0.1%         0.1%         0.1%         0.1%         0.1%         0.1%         0.1%         0.1%         0.1%         0.1%         0.1%         0.1%         0.1%         0.1%         0.1%         0.1%         0.1%         0.1%         0.1%         0.1%         0.1%         0.1%         0.1%         0.1%         0.1%         0.1%         0.1%         0.2%         0.2%         0.2%         0.2%         0.5%         0.5%         0.5%         0.5%         0.5%         0.5%         0.5%         0.5%         0.5%         0.5%         0.6%         0.5%         0.6%         0.5%         0.6%         0.5%         0.6%         0.5%	Storebrand Grön Obligation	0.8%	1.2%	0.9%	1.7%	1.7%	0.5%	0.5%	0.5%	-	-
Storebrand Kortränta         0.1%         0.2%         0.2%         0.3%         0.1%         0.1%         0.1%         0.1%         0.1%           Storebrand Obligation         0.6%         0.9%         0.8%         0.7%         0.6%         0.5%         0.4%         0.5%         0.5%         0.4%           Storebrand Sverige         1.0%         1.5%         2.0%         1.9%         1.5%         1.1%         0.9%         0.5%         0.5%         0.5%           Storebrand Sverige Plus         0.9%         1.6%         2.3%         2.0%         1.5%         1.9%         1.6%         -         -         -         -         -         -         -         -         -         -         -         -         -         -         -         -         -         -         -         -         -         -         -         -         -         -         -         -         -         -         -         -         -         -         -         -         -         -         -         -         -         -         -         -         -         -         -         -         -         -         -         -         -         -	Storebrand High Yield Företagsobligation	_	_	_	_	_	_	_	_	_	-
Storebrand Obligation         0.6%         0.9%         0.8%         0.7%         0.6%         0.5%         0.4%         0.5%         0.4%           Storebrand Sverige         1.0%         1.5%         2.0%         1.9%         1.5%         1.1%         0.9%         0.5%         0.5%           Storebrand Sverige Plus         0.9%         1.6%         2.3%         2.0%         1.5%         1.9%         1.6%         -         -         -         -         -         -         -         -         -         -         -         -         -         -         -         -         -         -         -         -         -         -         -         -         -         -         -         -         -         -         -         -         -         -         -         -         -         -         -         -         -         -         -         -         -         -         -         -         -         -         -         -         -         -         -         -         -         -         -         -         -         -         -         -         -         -         -         -         -         -	Storebrand Japan	1.0%	1.0%	0.9%	0.6%	0.8%	0.7%	0.4%	0.6%	0.6%	0.5%
Storebrand Sverige         1.0%         1.5%         2.0%         1.9%         1.5%         1.1%         0.9%         0.5%         0.5%           Storebrand Sverige Plus         0.9%         1.6%         2.3%         2.0%         1.5%         1.9%         1.6%         -         -         -         -         -         -         -         -         -         -         -         -         -         -         -         -         -         -         -         -         -         -         -         -         -         -         -         -         -         -         -         -         -         -         -         -         -         -         -         -         -         -         -         -         -         -         -         -         -         -         -         -         -         -         -         -         -         -         -         -         -         -         -         -         -         -         -         -         -         -         -         -         -         -         -         -         -         -         -         -         -         -         - <t< td=""><td>Storebrand Kortränta</td><td>0.1%</td><td>0.2%</td><td>0.2%</td><td>0.3%</td><td>0.3%</td><td>0.1%</td><td>0.1%</td><td>0.1%</td><td>0.1%</td><td>0.1%</td></t<>	Storebrand Kortränta	0.1%	0.2%	0.2%	0.3%	0.3%	0.1%	0.1%	0.1%	0.1%	0.1%
Storebrand Sverige Plus         0.9%         1.6%         2.3%         2.0%         1.5%         1.9%         1.6%         -         -         -           Storebrand Sverige Småbolag Plus         1.1%         1.6%         1.5%         -         -         -         -         -         -         -         -         -         -         -         -         -         -         -         -         -         -         -         -         -         -         -         -         -         -         -         -         -         -         -         -         -         -         -         -         -         -         -         -         -         -         -         -         -         -         -         -         -         -         -         -         -         -         -         -         -         -         -         -         -         -         -         -         -         -         -         -         -         -         -         -         -         -         -         -         -         -         -         -         -         -         -         -         -         -         -<	Storebrand Obligation	0.6%	0.9%	0.8%	0.7%	0.6%	0.5%	0.4%	0.5%	0.5%	0.4%
Storebrand Sverige Småbolag Plus         1.1%         1.6%         1.5%         -         -         -         -         -         -         -         -         -         -         -         -         -         -         -         -         -         -         -         -         -         -         -         -         -         -         -         -         -         -         -         -         -         -         -         -         -         -         -         -         -         -         -         -         -         -         -         -         -         -         -         -         -         -         -         -         -         -         -         -         -         -         -         -         -         -         -         -         -         -         -         -         -         -         -         -         -         -         -         -         -         -         -         -         -         -         -         -         -         -         -         -         -         -         -         -         -         -         -         -         -	Storebrand Sverige	1.0%	1.5%	2.0%	1.9%	1.5%	1.1%	0.9%	0.5%	0.5%	0.5%
Storebrand USA 1.3% 1.7% 1.6% 1.0% 0.9% 0.6% 0.5% 0.4% 0.5% 0.6%	Storebrand Sverige Plus	0.9%	1.6%	2.3%	2.0%	1.5%	1.9%	1.6%	_	_	_
	Storebrand Sverige Småbolag Plus	1.1%	1.6%	1.5%	_	_	_	_	_	_	_
Storebrand USA Plus 1.7%	Storebrand USA	1.3%	1.7%	1.6%	1.0%	0.9%	0.6%	0.5%	0.4%	0.5%	0.6%
	Storebrand USA Plus	1.7%	_	_	_	_	_	_	_	_	_

In cases where the fund comprises of several share classes, the return above refers to share class A SEK.

The table shows tracking error per fund over the last ten calendar years. For funds that have a shorter history than two years, no information is provided.

Tracking error is calculated according to industry standards and is based on monthly data and refers to the last 24 months.

The activity level of the fund is measured with the measure tracking error. Tracking error shows the variation in the difference between the fund's return and the return on the fund's benchmark index. The higher the tracking error the fund shows, the greater the average deviation.

The calculation does not take into account whether the deviation was positive or negative.

# **General Risk Information**

Saving in funds always involves a certain amount of risk-taking. A fund can both increase and decrease in value and it is not certain that you will get back the entire amount deposited. Risk-taking is generally higher for savings in equity funds and lower in mixed and fixed income funds.


#### **Risk indicator**

Classification of the risk indicator (SRI) is standardized in accordance with the PRIIP Regulation no. 1286/2014/ EU. All of the Fund company's funds are graded on a seven-point scale where category 1 is the lowest risk and category 7 is the highest risk. The classification is based on the market risk of the Fund and is a measure of how the return on a fund varies over time as follows: Category 1 does not mean that the Fund is risk-free.

The risk indicator assumes that you keep the respective underlying investment during its recommended holding period. The summary risk indicator provides guidance on the level of risk of this product compared to other products.

It shows how likely it is that the product will decrease in value due to market developments.

The Fund company classifies funds that are placed in categories 1–2 as low-risk funds, funds in categories 3–4 as medium-risk funds and funds in categories 5-7 as highrisk funds.



MRM class	VaR equivalent volatility
1	< 0.5%
2	≥ 0.5% and < 5,0%
3	≥ 5.0% and < 12%
4	≥ 12% and < 20%
5	≥ 20% and < 30%
6	≥ 30% and < 80%
7	≥ 80%

In addition to market risk, a credit risk assessment (CRM) can also be made. For all fund companies' funds, CRM=1 applies, which means that the risk indicator SRI = MRM.

GodFond Sverige & Världen  Storebrand Europa  4  Storebrand Global All Countries  4  Storebrand Japan  4  Storebrand Sverige  4  Storebrand USA  Storebrand Emerging Markets  4  Storebrand Global Low Volatility  4  Storebrand Global Solutions  4  Storebrand Emerging Markets Plus  5  Storebrand Europa Plus  4  Storebrand Global Plus  4  Storebrand Sverige Plus  4  Storebrand Sverige Plus  4  Storebrand USA Plus  Storebrand USA Plus  Storebrand FRN Företagsobligation  2  Storebrand Global Short Corporate Bond  2  Storebrand High Yield Företagsobligation  2  Storebrand Obligation  2  Storebrand Obligation  2  Storebrand Obligation  2  Storebrand Obligation  2  Storebrand Solusion  3  SPP Generation 40-tal  3  SPP Generation 50-tal  SPP Generation 80-tal  SPP Mix 20  SPP Mix 50  SPP Mix 50  SPP Mix 80  SPP Mix 100	Risk / return for our funds	
Storebrand Global All Countries 4 Storebrand Japan 4 Storebrand Sverige 4 Storebrand USA 4 Storebrand Emerging Markets 4 Storebrand Global Low Volatility 4 Storebrand Global Multifactor 4 Storebrand Emerging Markets Plus Storebrand Emerging Markets Plus 4 Storebrand Emerging Markets Plus 4 Storebrand Emerging Markets Plus 4 Storebrand Sverige Plus 4 Storebrand Sverige Plus 4 Storebrand Sverige Småbolag Plus 4 Storebrand USA Plus 4 Storebrand Global Företagsobligation 2 Storebrand Global Företagsobligation 2 Storebrand Global Short Corporate Bond 2 Storebrand Grön Obligation 2 Storebrand High Yield Företagsobligation 2 Storebrand Obligation 2 SPP Generation 40-tal 2 SPP Generation 50-tal 3 SPP Generation 80-tal 3 SPP Generation 80-tal 3 SPP Generation 80-tal 3 SPP Mix 20 2 SPP Mix 50 3 SPP Mix 50 3 SPP Mix 50	GodFond Sverige & Världen	4
Storebrand Japan Storebrand Sverige 4 Storebrand USA 4 Storebrand Emerging Markets 4 Storebrand Global Low Volatility 4 Storebrand Global Multifactor 4 Storebrand Emerging Markets Plus Storebrand Emerging Markets Plus 4 Storebrand Emerging Markets Plus 4 Storebrand Emerging Markets Plus 4 Storebrand Global Plus 4 Storebrand Sverige Plus 4 Storebrand Sverige Småbolag Plus 4 Storebrand USA Plus 4 Storebrand Global Företagsobligation 2 Storebrand Global Företagsobligation 2 Storebrand Global Short Corporate Bond 2 Storebrand Grön Obligation 2 Storebrand Kortränta 1 Storebrand Kortränta 1 Storebrand Obligation 2 SPP Generation 40-tal 2 SPP Generation 50-tal 3 SPP Generation 50-tal 3 SPP Generation 80-tal 3 SPP Generation 80-tal 3 SPP Generation 80-tal 3 SPP Mix 20 2 SPP Mix 50 3 SPP Mix 50	Storebrand Europa	4
Storebrand Sverige 4 Storebrand USA 4 Storebrand Emerging Markets 4 Storebrand Global Low Volatility 4 Storebrand Global Multifactor 4 Storebrand Global Solutions 4 Storebrand Emerging Markets Plus 4 Storebrand Emerging Markets Plus 4 Storebrand Europa Plus 4 Storebrand Sverige Plus 4 Storebrand Sverige Småbolag Plus 4 Storebrand USA Plus 4 Storebrand Global Företagsobligation 2 Storebrand Global Företagsobligation 2 Storebrand Global Short Corporate Bond 2 Storebrand High Yield Företagsobligation 2 Storebrand Holbal Företagsobligation 2 Storebrand High Yield Företagsobligation 2 Storebrand Solution 2 Storebrand Obligation 2 Storebrand High Yield Företagsobligation 3 SPP Generation 40-tal 3 SPP Generation 50-tal 3 SPP Generation 50-tal 3 SPP Generation 80-tal 3 SPP Generation 80-tal 3 SPP Generation 80-tal 3 SPP Mix 20 2 SPP Mix 50 3 SPP Mix 50	Storebrand Global All Countries	4
Storebrand USA  Storebrand Emerging Markets  Storebrand Global Low Volatility  Storebrand Global Multifactor  Storebrand Global Solutions  Storebrand Emerging Markets Plus  Storebrand Emerging Markets Plus  Storebrand Europa Plus  Storebrand Global Plus  Storebrand Sverige Plus  Storebrand Sverige Småbolag Plus  Storebrand USA Plus  Storebrand FRN Företagsobligation  Storebrand Global Företagsobligation  Storebrand Global Short Corporate Bond  Storebrand High Yield Företagsobligation  Storebrand Kortränta  Storebrand Obligation  SPP Generation 40-tal  SPP Generation 50-tal  SPP Generation 50-tal  SPP Generation 70-tal  SPP Generation 80-tal  SPP Mix 20  SPP Mix 50  SPP Mix 50  SPP Mix 80	Storebrand Japan	4
Storebrand Emerging Markets  Storebrand Global Low Volatility  Storebrand Global Multifactor  Storebrand Global Solutions  4  Storebrand Emerging Markets Plus  Storebrand Europa Plus  Storebrand Global Plus  Storebrand Sverige Plus  4  Storebrand Sverige Småbolag Plus  Storebrand USA Plus  Storebrand Global Företagsobligation  2  Storebrand Global Företagsobligation  2  Storebrand Global Företagsobligation  2  Storebrand Global Företagsobligation  2  Storebrand Global Short Corporate Bond  2  Storebrand High Yield Företagsobligation  2  Storebrand Kortränta  1  Storebrand Obligation  2  SPP Generation 40-tal  2  SPP Generation 50-tal  3  SPP Generation 70-tal  3  SPP Generation 80-tal  3  SPP Generation 80-tal  3  SPP Mix 20  2  SPP Mix 50  3  SPP Mix 50	Storebrand Sverige	4
Storebrand Global Low Volatility  Storebrand Global Multifactor  Storebrand Global Solutions  4  Storebrand Emerging Markets Plus  Storebrand Europa Plus  4  Storebrand Global Plus  4  Storebrand Sverige Plus  Storebrand Sverige Småbolag Plus  4  Storebrand USA Plus  Storebrand Global Företagsobligation  2  Storebrand Global Företagsobligation  2  Storebrand Global Företagsobligation  2  Storebrand Global Short Corporate Bond  2  Storebrand High Yield Företagsobligation  2  Storebrand High Yield Företagsobligation  2  Storebrand Holigation  2  Storebrand Obligation  2  SPP Generation 40-tal  3  SPP Generation 50-tal  3  SPP Generation 70-tal  3  SPP Generation 80-tal  3  SPP Generation 80-tal  3  SPP Mix 20  2  SPP Mix 50  3  SPP Mix 50  3  SPP Mix 80	Storebrand USA	4
Storebrand Global Multifactor  Storebrand Global Solutions  4 Storebrand Emerging Markets Plus  4 Storebrand Europa Plus  5torebrand Global Plus  4 Storebrand Sverige Plus  4 Storebrand Sverige Småbolag Plus  5torebrand USA Plus  5torebrand Global Företagsobligation  2 Storebrand Global Företagsobligation  2 Storebrand Global Företagsobligation  2 Storebrand Global Short Corporate Bond  2 Storebrand High Yield Företagsobligation  2 Storebrand High Yield Företagsobligation  2 Storebrand Holigation  2 Storebrand Obligation  2 SPP Generation 40-tal  3 SPP Generation 50-tal  3 SPP Generation 70-tal  3 SPP Generation 80-tal  3 SPP Generation 80-tal  3 SPP Mix 20  2 SPP Mix 50  3 SPP Mix 80	Storebrand Emerging Markets	4
Storebrand Global Solutions 4 Storebrand Emerging Markets Plus 4 Storebrand Europa Plus 4 Storebrand Global Plus 4 Storebrand Sverige Plus 4 Storebrand Sverige Småbolag Plus 4 Storebrand USA Plus 4 Storebrand FRN Företagsobligation 2 Storebrand Global Företagsobligation 2 Storebrand Global Företagsobligation 2 Storebrand Global Short Corporate Bond 2 Storebrand Grön Obligation 2 Storebrand High Yield Företagsobligation 2 Storebrand Holbal Short Corporate Bond 2 Storebrand High Yield Företagsobligation 2 Storebrand High Yield Företagsobligation 2 Storebrand Obligation 2 SPP Generation 40-tal 2 SPP Generation 50-tal 3 SPP Generation 50-tal 3 SPP Generation 80-tal 3 SPP Generation 80-tal 3 SPP Mix 20 2 SPP Mix 50 3 SPP Mix 80 3	Storebrand Global Low Volatility	4
Storebrand Emerging Markets Plus 4 Storebrand Europa Plus 4 Storebrand Global Plus 4 Storebrand Sverige Plus 4 Storebrand Sverige Småbolag Plus 4 Storebrand USA Plus 4 Storebrand FRN Företagsobligation 2 Storebrand Global Företagsobligation 2 Storebrand Global Företagsobligation 2 Storebrand Grön Obligation 2 Storebrand High Yield Företagsobligation 2 Storebrand Obligation 2 Storebrand Obligation 2 SPP Generation 40-tal 2 SPP Generation 50-tal 3 SPP Generation 50-tal 3 SPP Generation 70-tal 3 SPP Generation 80-tal 3 SPP Mix 20 2 SPP Mix 50 3 SPP Mix 80 3	Storebrand Global Multifactor	4
Storebrand Europa Plus 4 Storebrand Global Plus 4 Storebrand Sverige Plus 4 Storebrand Sverige Småbolag Plus 4 Storebrand USA Plus 4 Storebrand FRN Företagsobligation 2 Storebrand Global Företagsobligation 2 Storebrand Global Short Corporate Bond 2 Storebrand Grön Obligation 2 Storebrand High Yield Företagsobligation 2 Storebrand High Yield Företagsobligation 2 Storebrand Holbal Short Corporate Bond 2 Storebrand High Yield Företagsobligation 2 Storebrand High Yield Företagsobligation 2 Storebrand Obligation 2 SPP Generation 40-tal 2 SPP Generation 50-tal 3 SPP Generation 70-tal 3 SPP Generation 80-tal 3 SPP Generation 80-tal 3 SPP Mix 20 2 SPP Mix 50 3 SPP Mix 80 3	Storebrand Global Solutions	4
Storebrand Global Plus  Storebrand Sverige Plus  Storebrand Sverige Småbolag Plus  Storebrand USA Plus  Storebrand FRN Företagsobligation  Storebrand Global Företagsobligation  Storebrand Global Företagsobligation  Storebrand Global Short Corporate Bond  Storebrand Grön Obligation  Storebrand High Yield Företagsobligation  Storebrand Kortränta  Storebrand Obligation  Storebrand Obligation  SPP Generation 40-tal  SPP Generation 50-tal  SPP Generation 50-tal  SPP Generation 70-tal  SPP Generation 80-tal  SPP Mix 20  SPP Mix 50  SPP Mix 80	Storebrand Emerging Markets Plus	4
Storebrand Sverige Plus  Storebrand Sverige Småbolag Plus  4 Storebrand USA Plus  Storebrand FRN Företagsobligation  2 Storebrand Global Företagsobligation  2 Storebrand Global Short Corporate Bond  2 Storebrand Grön Obligation  2 Storebrand High Yield Företagsobligation  2 Storebrand Kortränta  1 Storebrand Obligation  2 SPP Generation 40-tal  2 SPP Generation 50-tal  3 SPP Generation 60-tal  3 SPP Generation 80-tal  3 SPP Generation 80-tal  3 SPP Mix 20  2 SPP Mix 50  3 SPP Mix 80	Storebrand Europa Plus	4
Storebrand Sverige Småbolag Plus 4 Storebrand USA Plus 4 Storebrand FRN Företagsobligation 2 Storebrand Global Företagsobligation 2 Storebrand Global Short Corporate Bond 2 Storebrand Grön Obligation 2 Storebrand High Yield Företagsobligation 2 Storebrand Kortränta 1 Storebrand Obligation 2 SPP Generation 40-tal 2 SPP Generation 50-tal 2 SPP Generation 60-tal 3 SPP Generation 70-tal 3 SPP Generation 80-tal 3 SPP Mix 20 2 SPP Mix 50 3 SPP Mix 80 3	Storebrand Global Plus	4
Storebrand USA Plus  Storebrand FRN Företagsobligation  2 Storebrand Global Företagsobligation  2 Storebrand Global Short Corporate Bond  2 Storebrand Grön Obligation  2 Storebrand High Yield Företagsobligation  2 Storebrand Kortränta  1 Storebrand Obligation  2 SPP Generation 40-tal  2 SPP Generation 50-tal  2 SPP Generation 60-tal  3 SPP Generation 70-tal  3 SPP Generation 80-tal  3 SPP Mix 20  2 SPP Mix 50  3 SPP Mix 80  3	Storebrand Sverige Plus	4
Storebrand FRN Företagsobligation 2 Storebrand Global Företagsobligation 2 Storebrand Global Short Corporate Bond 2 Storebrand Grön Obligation 2 Storebrand High Yield Företagsobligation 2 Storebrand Kortränta 1 Storebrand Obligation 2 SPP Generation 40-tal 2 SPP Generation 50-tal 2 SPP Generation 60-tal 3 SPP Generation 70-tal 3 SPP Generation 80-tal 3 SPP Mix 20 2 SPP Mix 50 3 SPP Mix 80 3	Storebrand Sverige Småbolag Plus	4
Storebrand Global Företagsobligation 2 Storebrand Global Short Corporate Bond 2 Storebrand Grön Obligation 2 Storebrand High Yield Företagsobligation 2 Storebrand Kortränta 1 Storebrand Obligation 2 SPP Generation 40-tal 2 SPP Generation 50-tal 2 SPP Generation 60-tal 3 SPP Generation 70-tal 3 SPP Generation 80-tal 3 SPP Generation 80-tal 3 SPP Mix 20 2 SPP Mix 50 3 SPP Mix 80 3	Storebrand USA Plus	4
Storebrand Global Short Corporate Bond 2 Storebrand Grön Obligation 2 Storebrand High Yield Företagsobligation 2 Storebrand Kortränta 1 Storebrand Obligation 2 SPP Generation 40-tal 2 SPP Generation 50-tal 2 SPP Generation 60-tal 3 SPP Generation 70-tal 3 SPP Generation 80-tal 3 SPP Mix 20 2 SPP Mix 50 3 SPP Mix 80 3	Storebrand FRN Företagsobligation	2
Storebrand Grön Obligation 2 Storebrand High Yield Företagsobligation 2 Storebrand Kortränta 1 Storebrand Obligation 2 SPP Generation 40-tal 2 SPP Generation 50-tal 2 SPP Generation 60-tal 3 SPP Generation 70-tal 3 SPP Generation 80-tal 3 SPP Generation 80-tal 3 SPP Mix 20 2 SPP Mix 50 3 SPP Mix 80 3	Storebrand Global Företagsobligation	2
Storebrand High Yield Företagsobligation 2 Storebrand Kortränta 1 Storebrand Obligation 2 SPP Generation 40-tal 2 SPP Generation 50-tal 2 SPP Generation 60-tal 3 SPP Generation 70-tal 3 SPP Generation 80-tal 3 SPP Generation 80-tal 3 SPP Mix 20 2 SPP Mix 50 3 SPP Mix 80 3	Storebrand Global Short Corporate Bond	2
Storebrand Kortränta 1 Storebrand Obligation 2 SPP Generation 40-tal 2 SPP Generation 50-tal 2 SPP Generation 60-tal 3 SPP Generation 70-tal 3 SPP Generation 80-tal 3 SPP Mix 20 2 SPP Mix 50 3 SPP Mix 80 3	Storebrand Grön Obligation	2
Storebrand Obligation       2         SPP Generation 40-tal       2         SPP Generation 50-tal       2         SPP Generation 60-tal       3         SPP Generation 70-tal       3         SPP Generation 80-tal       3         SPP Mix 20       2         SPP Mix 50       3         SPP Mix 80       3	Storebrand High Yield Företagsobligation	2
SPP Generation 40-tal       2         SPP Generation 50-tal       2         SPP Generation 60-tal       3         SPP Generation 70-tal       3         SPP Generation 80-tal       3         SPP Mix 20       2         SPP Mix 50       3         SPP Mix 80       3	Storebrand Kortränta	1
SPP Generation 50-tal       2         SPP Generation 60-tal       3         SPP Generation 70-tal       3         SPP Generation 80-tal       3         SPP Mix 20       2         SPP Mix 50       3         SPP Mix 80       3	Storebrand Obligation	2
SPP Generation 60-tal       3         SPP Generation 70-tal       3         SPP Generation 80-tal       3         SPP Mix 20       2         SPP Mix 50       3         SPP Mix 80       3	SPP Generation 40-tal	2
SPP Generation 70-tal       3         SPP Generation 80-tal       3         SPP Mix 20       2         SPP Mix 50       3         SPP Mix 80       3	SPP Generation 50-tal	2
SPP Generation 80-tal       3         SPP Mix 20       2         SPP Mix 50       3         SPP Mix 80       3	SPP Generation 60-tal	3
SPP Mix 20       2         SPP Mix 50       3         SPP Mix 80       3	SPP Generation 70-tal	3
SPP Mix 50         3           SPP Mix 80         3	SPP Generation 80-tal	3
SPP Mix 80 3	SPP Mix 20	2
	SPP Mix 50	3
SPP Mix 100 4	SPP Mix 80	3
	SPP Mix 100	4

In cases where the fund comprises of several share classes, the return above refers to share class A SEK

#### Different types of Risk

Investments in mutual funds are associated with financial risk-taking. A fund can both increase and decrease in value and it is not certain that you will get back the entire amount deposited.

Risk-taking is generally higher for savings in equity funds and lower in mixed and fixed income funds. Below is a brief account of the main risks that can occur when saving in funds. The enumeration is not exhaustive.

#### **Market Risk**

Risk of loss due to changes in the market value of positions in the fund as a result of changes in market variables, such as interest rates, exchange rates, share and commodity prices or an issuer's creditworthiness

#### **Concentration Risk**

Risk associated with concentrations of assets or certain markets, industries or companies. The risk expresses how well-diversified the fund portfolio is.

#### **Credit Risk**

Risk that an issuer (issuer of securities) or a counterparty may suspend payments or have a deteriorating credit rating, which has a negative effect on the price of the security.

#### **Liquidity Risk**

The risk that a financial instrument cannot be settled, can only be settled at a substantially reduced price or that the transaction results in significant costs

#### **Operational Risk**

Risk of loss due to, for example, system failure, faults caused by the human factor or by external events.

#### **Counterparty Risk**

Risk that payments or deliveries of securities will not be made in accordance with the agreement.

#### **Currency Risk**

Currency risk is the risk that the market value of the assets, measured in the base currency of the fund, will decrease when the base currency strengthens against the currencies in which the assets are invested. For example, the market value of a fund with Swedish kronor as its base currency, which invests in equities denominated in US dollars, is affected by changes in the exchange rate between Swedish kronor and US dollars.

#### Sustainability risk

A sustainability risk is an environmental, social or corporate governance-related event or circumstance that, if it were to occur, would have an actual or potential significant negative impact on a company's value.

#### **Risk Assessment Method**

The so-called commitment method is used to calculate the funds' total exposure regarding derivative instruments. The method means that the positions are converted to a corresponding position in the underlying assets.

#### **Securities Financing Transactions**

#### **General Information**

Some funds mentioned in this information brochure may lend securities. The purpose of lending securities is to increase the return on the fund. The funds' annual report states the extent to which the funds have lent securities in previous years.

#### **Lending of Securities**

When the funds lend securities, they lend securities to the borrower for consideration (premium). The funds only lend shares.

The fund company has entered into an agreement with JP Morgan SE - Luxembourg Bransch (the Agent) where he acts as an agent, ie as an intermediary between funds and the parties that borrow the funds' securities, according to which the Agent acts as an agent, ie as an intermediary between funds and the parties that borrow the funds' securities. The funds lend securities and in turn receive a premium from the borrower.

The representative may lend the fund's securities to borrowers to a value of no more than 20 percent of the fund's value. Securities lending entails that the fund takes a credit risk in relation to the borrower. When choosing a borrower, attention is paid to both economic indicators and qualitative factors. The selection of borrowers follows the fund company's process for selecting counterparties, which includes requirements for the counterparties to conduct securities business under financial supervision, be established in the EEA or another country with equivalent regulations and have a good credit rating equivalent to Aa3 or better from Moody's or AA- or better. from Standard & Poor's.

#### The following company's may be eligible for lending:

Abbey National Treasury Services PLC, ABN AMRO Securities (USA) LLC, Barclays Bank PLC, Barclays Capital, Inc., BNP Paribas, Citigroup Global Markets Inc., Citigroup Global Mar- kets Limited, Commerzbank AG, Commonwealth Bank of Aus-tralia, Credit Suisse Equities (Australia) Limited, Credit Suisse Securities (Europe) Limited, Credit Suisse Securities (USA) LLC, Danske Bank A/S, Deutsche Bank AG London Branch, Gold-man Sachs & Co., Goldman Sachs International, HSBC Bank PLC, ING BANK N.V., J.P. Morgan Securities LLC, J.P. Morgan Securities PLC, JEFFERIES LLC, Merrill Lynch, Morgan Stanley, Morgan Stanley & Co. International PLC, Nomura International PLC, NORDEA BANK AB (publ), Skandinaviska Enskilda Banken AB (publ), Societe Generale London Branch, Societe Generale, New York Branch, STATE STREET BANK AND TRUST COMPANY, Svenska Handelsbanken AB

(publ), The Royal Bank of Scotland PLC, UBS AG London Branch, UBS Securities LLC

The fund company also applies security arrangements which aims for the fund to receive and at all times have at its disposal collateral whose market values together cover the outstanding loan amount. The collateral is stored at the fund's depositary.

Depending on the type of security in question, the value of a security for the fund must always be at least 102 percent or more. The valuation of outstanding loans and collateral received takes place daily and the collateral arrangements include the use of marginal collateral to manage the risk of daily price changes in the collateral provided. The funds do not reuse collateral received.

In addition to the credit risk described, securities lending may give rise to a certain liquidity risk as the Funds' opportunities to dispose of lent securities during the term of the loan are limited.

#### **Collateral Policies**

The collateral must be characterized by high creditworthiness of the issuer, high liquidity, be able to be valued daily or consist of cash and cash equivalents. The collateral pool must also be diversified in accordance with the fund company's instructions for diversifying collateral. The collateral must be characterized by a high creditworthiness of the issuer, high liquidity, be able to be valued daily or consist of cash and cash equivalents. The collateral pool must also be diversified in accordance with the fund company's instructions for diversifying collateral.

#### a) Government Bonds

US government securities are accepted as collateral if they are issued by the US Treasury Department or whose principal debtor is the US government. Under certain circumstances, securities issued by a selection of US-sponsored bodies and debentures issued by a selection of credit institutions (FNMA, FHLMC, FHL Bank-systems and FFCS) which are sponsored by the US government are also accepted as collateral.

Government securities from the United Kingdom, such as government debt and bank bills issued by the British central bank, are accepted as collateral under certain conditions.

Government securities such as notes and bonds from countries other than the United States and the United Kingdom are accepted as collateral under certain conditions, provided that they are issued by, or whose principal debtor is the state (or equivalent financial authority) in Australia,

Belgium, Denmark, Finland, France, Ireland, Italy, Japan, Canada, Luxembourg, the Netherlands, Norway, New Zealand, Portugal, Spain, Sweden, Germany, and Austria.

#### b) Corporate Bonds

Corporate bonds from the countries mentioned in section a above are accepted as collateral provided that the bond is accepted by the US Federal Reserve or the European Central Bank and has a credit rating that is not less than BBB according to Standard & Poor's or equivalent rating systems.

#### c) Equity:

In some cases, shares issued by companies from a selection of well-known stock indices are accepted as collateral. This is if the shares are approved by the fund's depositary, which is also responsible for the risk of receiving shares as collateral.

#### d) Cash

In the event that the borrower is unable to deliver securities described above as collateral, cash in either USD, EUR or GBP, which are not to be reused, shall instead be held as collateral.

#### **Risks and Conflicts of Interest**

Lending securities involves a risk that the borrower will not be able to fulfill his obligations and return the borrowed securities. As the Fund's representative for securities lending, the Representative must ensure that the borrowed securities are returned in accordance with current market practice and that the Representative acts to the best of his ability. If a borrower does not return the borrowed securities within the agreed time, immediately after a reasonable and customary deferral, the Agent shall, at his own expense, deposit securities equivalent to the lent securities (same issuer, issue, type, class and series), or an amount corresponding to the value of the securities in cash (dollars), in the fund's lending account as soon as practicable.

The agent is obliged to reimburse the fund, but the amount of compensation can be reduced by an amount corresponding to a possible reduction in the value of the collateral if it is caused by a decrease in the market value of the invested cash collateral, by acts or omissions committed by third party institutions or central securities depositories, are parties to securities loans, or because the Agent has relied on incorrect prices of securities loans or collateral provided by market information providers. Due to the Ombudsman's liability to pay compensation, the Fund has transferred to the Ombudsman all rights related to the securities received by the Ombudsman on behalf of the Fund. Any outstanding receivables belonging to the

fund, which have arisen in the above situations and which are not covered by the Agent's liability, shall be paid after the Agent has received compensation for the remaining receivables that the Agent may have on the basis of the securities loan agreement.

Lending also entails a risk that the Ombudsman, as a depositary, has not kept the collateral separate. The fund may also be exposed to operational risks linked to, among other things non-payment / delayed settlement, non-delivery / delayed delivery of securities and legal risks related to the securities loan agreement.

To avoid possible conflicts of interest, the Agent acts only as an agent and cannot enter into a lending agreement with the Fund. Conflicts of interest are dealt with in accordance with the fund company's policy for handling conflicts of interest.

#### Distribution of returns as well as costs and fees

The fund receives income from the lending of securities. The costs of lending are deducted from income. The costs consist of the fees paid to the Agent who is an agent for securities loans and normally constitutes 10% of the income. The remaining income goes in full to the fund that lent the shares. Other operational costs or fees charged to the fund do not normally arise. The fund company receives no income and does not incur any costs on the fund. As the fund does not de facto incur any costs through the income sharing, this information is not included in the cost measure management fees and other administrative or operating costs in the fund's fact sheet.

#### **Utilization Rates for Securities Lending**

The table shows the funds that lend securities and the expected share of the market value of the securities lent of the fund's value, ie the expected utilization rate. The maximum level of the utilization rate for lending is shown in parentheses.

Fund	Expected utilization %
GodFond Sverige & Världen	4 (20)
Storebrand Europa	5 (20)
Storebrand Global All Countries	4 (20)
Storebrand Japan	5 (20)
Storebrand Sverige	7 (20)
Storebrand USA	1 (20)
Storebrand Emerging Markets	2 (20)
Storebrand Global Low Volatility	3 (20)
Storebrand Global Multifactor	4 (20)
Storebrand Global Solutions	6 (20)
Storebrand Emerging Markets Plus	2 (20)
Storebrand Europa Plus	4 (20)
Storebrand Global Plus	4 (20)
Storebrand Sverige Plus	9 (20)
Storebrand Sverige Småbolag Plus	15 (20)
Storebrand USA Plus	2 (20)
SPP Generation 40-tal	1 (20)
SPP Generation 50-tal	1 (20)
SPP Generation 60-tal	3 (20)
SPP Generation 70 -tal	4 (20)
SPP Generation 80 -tal	3 (20)

# **Sustainability**

We believe that companies that conduct their business in a sustainable and responsible manner are best placed to succeed in the long term. This is partly due to growing investor demand for sustainable products, and partly due to the political and regulatory requirements placed on companies today and which will increase in the future. Responsible companies are not only efficient resource managers, but also driving and innovative players in the market.

Storebrand Fonder engages in advocacy work as active owners, as we see it as a crucial tool for driving sustainable change and raising the quality of the companies we invest

Sustainability is at the centre of our asset management and of the promise we make to our clients. Our sustainability work is fully integrated into the management model, and all managers, across all asset classes, have access to sustainability data for over 4,000 companies.

Our sustainable investment strategy is based on three approaches: we select companies, we select companies and sectors, and we actively influence. No single approach solves everything; it takes a combination of efforts to create lasting change.

#### **Exclusions - highly comprehensive** criteria

It is essential that the companies we invest in comply with international laws, standards and conventions. Our exclusion methodology is comprehensive, and our managers do not have the option of selecting excluded companies when investing in equities or bonds. We categorise our exclusions into two groups: conduct-based and product-based exclusions.

Conduct-based exclusions mean that we choose not to select companies that breach international standards and treaties; this concerns:

- Human rights, labour law and international law
- · Corruption and economic crime
- · Serious environmental and climate damage including palm oil

Our product-based exclusions mean that the funds avoid investments in sectors or industries that are controversial or have business models associated with high sustainability risks. This applies to production and/or distribution

- · Controversial weapons (cluster munitions, antipersonnel mines, nuclear weapons, chemical and biological weapons), zero tolerance
- Weapons and Military Equipment
- Fossil fuels (coal, oil, gas)\*, PAB-aligned\*\*
- Tobacco (0 % production/5 % distribution)
- Cannabis (for non-medical use)
- Alcohol
- · Commercial Gaming
- Pornography (0% production/distribution)
- · Companies with large fossil reserves (more than 100 million tonnes of carbon dioxide in fossil reserves)
- Arctic drilling Deep
- Sea Mining
- Marine/riverine tailings disposal
- Deforestation
- · State-owned and controlled companies

We do not invest in government bonds issued by countries that systematically and seriously violate fundamental social and political rights, or that are subject to UN Security Council sanctions

#### Inclusion - selecting responsible companies

One of our tools for selecting companies is our sustainability rating. It is designed to integrate environmental, social and governance (ESG) aspects while assessing how well companies are positioned in relation to the UN Sustainable Development Goals. We aim to select companies that are aligned with the UN SDGs, what we call solution companies, whose products and/or services contribute to achieving the SDGs. For us, it is important to invest broadly in different technologies

Storebrand Grön Obligation has special fossil criteria and excludes all companies in Sector 10, Energy, (extraction of coal, oil and gas), and companies whose turnover to more than 50 percent comes from production and / or distribuntion of fossil fuels in other sectors. The reason for having a turnover limit of 50 instead of 5 percent is to green bonds shall have the opportunity to contribute to change in industries that have historically been dependent

<sup>\*\*</sup> For coal related revenue from exploration mining, extraction, distribution or refining, the threshold is  $1\,\%$ .

and solutions, such as green transport, renewable energy, water, recycling. In this way, we achieve good risk diversification and capitalise on the opportunities that come with the sustainable transition.

Active ownership - exerting an influence

Active ownership is a key strategy to reduce risk while improving the quality of our investments. By taking responsibility as an investor, we endeavor to influence the companies we invest in to ensure that they follow best practices in terms of sustainability, ethics and long-term value creation. We do this by actively exercising our ownership role and influencing the companies we invest in both through direct dialogues and by collaborating with other asset owners and participating in joint industry initiatives to strengthen our influence. We believe that active engagement is a key strategy to steer companies in a more sustainable and responsible direction, to ensure long-term good returns. Read more about our work at www.storebrandfonder.se/hallbarhet.

# Tax Rules

#### Tax rules for the funds

As of 1 January 2012, funds are not taxable in Sweden for income of assets included in the fund. The fund is subject to a tax at source in each country for distributions from foreign equities. The tax at source varies between different countries, although it is frequently 30 % of the distribution received. However, the tax at source is normally reduced in accordance with the double taxation convention concluded between Sweden and other countries, but as a result of, among other things, legal uncertainty regarding the application of double taxation agreements and developments within the EU in the tax area, the withholding tax can be both higher and lower than the preliminary withholding tax deducted when the dividend is received.

#### Tax rules for unit holders

A Swedish fund is not taxable; rather, unit holders are taxed for their holdings through standard earnings that is treated as capital income. The standard earnings are calculated as 0.4 % of the fund's net asset value as of 1 January (taxation year). The standard earnings are taxed at 30 % for private investors, which is an actual tax of 0.12 % of the fund value. Exceptions are made for all fund unit holders with a standardised income of less than SEK 200.

Control information is provided for natural persons and Swedish estates, while legal entities are allowed to calculate the standardised income and pay tax themselves. The tax can be affected by individual circumstances and those who are unsure of any tax consequences should seek expert help.

For fund unit holders who have a distributing unit class and thus receive a dividend, 30 % of the distributed amount is deducted as preliminary tax. This applies to natural persons who are tax resident in Sweden. For fund unit holders who are resident abroad for tax purposes, the fund companies deduct withholding tax instead.

If the fund holding is linked to an investment savings account, unit-linked insurance, individual pension savings (IPS) or premium pension, special tax rules apply.

#### Foreign resident taxation

For fund unit holders with tax residence in a country other than Sweden, the taxation rules of the home country apply.

# Other Information

#### **Target Group**

The fund company's funds are offered to private individuals, companies and institutions.

#### Resident of the United States or investor established in the United States

The Dodd-Frank Wall Street Reform and Consumer Protection Act is a US regulatory framework aimed at, among other things, restoring market confidence that was damaged during the financial crisis in 2008 and to prevent future crises. The Fund Company does not meet the legal requirements for registration under these regulations and can thus no longer offer you who are resident in the United States or investors based in the United States to fund savings in the Fund Company.

#### **Complaints**

Complaints are one of many ways to get attention the things that do not work well enough and it gives us a chance to improve. If you have comments or complaints that you would like to make, you should in the first instance contact customer service by phone: 08-614 24 50 or via e-mail: info@storebrandfonder.se

#### Opportunity for reconsideration at the Fund Company

If you request a reconsideration of a decision, the case must be re-assessed. You then primarily contact by letter to the Complaints Officer for the Fund Company. The postal address below is a reply address, so you can send us your letter for free of charge by sending it to:

#### **FRISVAR**

Klagomålsansvarig Storebrand Fonder AB Kundnummer 20543963 110 00 Stockholm

#### **Trial opportunities outside the Fund Company**

Allmänna reklamationsnämnden (ARN) is a board for dispute resolution. They try disputes between consumers and business operators and recommends how the dispute should be resolved. More information about which cases ARN is trying and their rules can be found at www.arn.se

You can also go to a general court for judicial review. Information about general court can be found at www. domstol.se

#### **Consumer Guidance outside the Fund Company**

The Swedish Consumers' Banking and Finance Bureau gives help and advise regarding financial services for free, however, they do not try disputes.

Telephone: 0200-22 58 00, www.konsumenternas.se

#### **Fund Termination or Transfer of Fund operations**

The fund company may, with the permission of Finansinspektionen, decide that a fund shall cease to be merged with another fund, or that the fund's management shall be transferred to another fund company. A takeover may take place no earlier than three months after the changes have been announced unless the Swedish Financial Supervisory Authority gives its permission to allow the fund to be transferred earlier. In all cases, the Fund Company notifies the unit holders in writing of the change. If a fund ceases, all unit holders are informed in writing at least three months before the change takes effect.

If the Fund Company decides that the management of a fund shall cease, the management of the fund shall be taken over by the depositary. The same applies if Finansinspektionen revokes the Fund Company's permit or if the Fund Company has entered into liquidation or has been declared bankrupt.

#### **Change of Fund Rules**

The fund company has the right to change a fund's fund rules by applying for it with the Swedish Financial Supervisory Authority. Changes can affect a fund's characteristics such as investment orientation, fees and risk profile. When the change has been approved, the decision must be available from the Management Company and the depositary and must be announced in the manner instructed by the Swedish Financial Supervisory Authority. Each fund's applicable fund rules can be found in a separate document published on our website and an appendix in this Information Brochure.

#### Processing of personal data

The personal information that is provided to us or that we collect when a customer's funds savings at the Management Company, we use to implement and administer our obligations during the agreement with the customer and to satisfy the customer's wishes. We also use the information to be able to send information about our products and services. The fund company may also use personal data to perform market and customer analyzes as well as for business, product and method development.

The personal data may, within the framework of current confidentiality provisions, be used in this way by all companies within the Group and companies with which the Fund Company cooperates in its operations. The Fund Company's privacy policy can be found at storebrandfonder.se.

#### **Liability for Damages**

Of ch. 2 Section 21 of the LVF states that if a fund unit holder has suffered damage as a result of a fund company violating the LVF or the fund regulations, the fund company shall compensate the damage.

Furthermore, it appears from ch. §§ 14-16 LVF, among other things, that if the depositary or the person storing financial instruments on behalf of the depositary has lost financial instruments that are stored in a depository, the institution shall without undue delay return financial instruments of the same type or issue an amount corresponding to the Fund Company for on behalf of the mutual fund. The depositary is not liable under the first sentence if the institution can show that the loss is caused by an external event beyond the institution's reasonable control, and the consequences of which were impossible to avoid despite all reasonable efforts being made. An assignment contract regarding storage of assets and control of ownership in accordance with ch. § 6 LVF does not deprive the depositary of its liability for losses and other damage according to LVF. This also applies if the contractor has sub-delegated the task.

If a fund unit holder has suffered other damage than that stated above by the depositary or a contractor having intentionally or through negligence violated LVF or other statutes that regulate the business, the institution shall compensate the damage.

The fund company and / or the depositary are not liable for damage due to Swedish or foreign legislation, Swedish or foreign government action, war event, strike, blockade, boycott, lockout or other similar circumstances. The reservation in respect of strikes, blockades, boycotts and lockouts applies even if the depositary and / or the Fund Company itself is the subject of or takes such a conflict measure.

Damage that has arisen in other cases shall not be compensated by the depositary and / or the Fund Company, if the depositary / Fund Company has been normally careful. The depositary / fund company is in no way liable for indirect damage.

If there is an obstacle for the depositary and / or the Management Company to make payment or to take another measure due to a circumstance specified in the first paragraph, the measure may be postponed until the obstacle has ceased. In the event of deferred payment, the depositary or the Management Company shall, if interest is pledged, pay interest at the interest rate that applied on the due date. If interest is not pledged, the depositary or the Management Company is not obliged to pay interest at a higher interest rate than that corresponding to the reference interest rate determined by the Riksbank at any given time in accordance with 9 § of the Interest Act (1975: 635) with the addition of two percentage points.

If the depositary and / or the Fund Company, due to circumstances specified in the second paragraph, is prevented from receiving payment, the depositary and / or the Fund Company, for the period during which the obstacle existed, is entitled to interest according to the conditions that applied to due date.

#### Annual historical return for our funds (last 10 years)

	2024	2023	2022	2021	2020	2019	2018	2017	2016	2015
GodFond Sverige & Världen	16.4%	17.6%	-16.2%	32.5%	6.0%	32.4%	-4.9%	12.2%	12.2%	2.0%
SPP Generation 40-tal	7.1%	7.6%	-6.9%	6.0%	2.1%	6.6%	-0.7%	2.9%	5.5%	1.5%
SPP Generation 50-tal	8.1%	9.3%	-7.1%	8.7%	2.5%	11.0%	-1.2%	5.3%	8.3%	2.6%
SPP Generation 60-tal	14.5%	14.4%	-8.6%	24.2%	3.9%	26.0%	-2.6%	9.0%	12.7%	3.7%
SPP Generation 70-tal	19.2%	17.7%	-9.2%	29.1%	3.9%	29.1%	-3.0%	9.7%	13.9%	3.6%
SPP Generation 80-tal	19.7%	17.4%	-9.1%	29.1%	3.9%	29.0%	-2.9%	10.0%	13.7%	3.8%
SPP Mix 100	19.0%	15.1%	-12.7%	29.1%	5.7%	30.4%	-4.1%	11.3%	13.4%	4.1%
SPP Mix 20	7.6%	7.9%	-7.5%	6.4%	4.1%	7.0%	-1.5%	3.0%	4.8%	-0.1%
SPP Mix 50	12.4%	10.9%	-9.3%	15.1%	4.6%	15.1%	-2.8%	6.6%	7.8%	1.5%
SPP Mix 80	17.4%	14.6%	-11.5%	25.0%	5.3%	24.6%	-3.5%	9.5%	11.7%	3.3%
Storebrand Emerging Markets	18.6%	8.4%	-7.0%	6.1%	3.7%	25.2%	-7.2%	22.9%	18.1%	-9.6%
Storebrand Emerging Markets Plus	19.0%	8.0%	-8.1%	8.5%	6.3%	24.8%	-8.9%	22.6%	17.7%	_
Storebrand Europa	13.3%	18.6%	-5.8%	28.7%	-5.4%	29.9%	-7.4%	13.0%	7.0%	3.9%
Storebrand Europa Plus	11.6%	17.9%	-6.5%	27.3%	-3.9%	31.6%	-7.8%	_	_	_
Storebrand FRN Företagsobligation	6.5%	7.3%	-3.8%	1.4%	1.8%	3.7%	-1.4%	1.9%	1.7%	-0.9%
Storebrand Global All Countries	26.2%	17.8%	-8.0%	30.5%	3.5%	33.3%	-1.6%	11.1%	16.1%	4.0%
Storebrand Global Företagsobligation	2.7%	6.6%	-12.6%	-1.4%	5.2%	6.4%	-1.4%	-	_	_
Storebrand Global Low Volatility	21.0%	1.5%	9.2%	29.6%	-14.0%	30.3%	1.7%	2.4%	16.0%	5.9%
Storebrand Global Multifactor	21.1%	12.9%	-3.7%	40.0%	-5.4%	27.5%	-10.0%	_	-	_
Storebrand Global Plus	25.7%	18.0%	-8.5%	33.2%	4.9%	37.7%	-2.2%	12.1%	17.8%	_
Storebrand Global Short Corporate Bond	3.3%	_	-	-	-	_	-	_	_	_
Storebrand Global Solutions	11.9%	15.0%	-7.8%	19.4%	20.8%	31.2%	-2.2%	16.0%	22.0%	1.7%
Storebrand Grön Obligation	4.4%	7.1%	-6.8%	-0.1%	1.8%	1.8%	-0.1%	0.8%	1.8%	-0.9%
Storebrand High Yield Företagsobligation	11.7%	6.1%	-4.2%	5.8%	-	-	_	-	_	_
Storebrand Japan	17.9%	15.4%	-6.2%	10.7%	-0.1%	26.2%	-5.6%	12.1%	10.6%	16.9%
Storebrand Kortränta	4.1%	3.9%	0.4%	0.0%	0.3%	0.1%	-0.4%	-0.2%	0.0%	-0.3%
Storebrand Obligation	2.4%	6.1%	-9.5%	-1.0%	1.6%	1.6%	1.1%	0.8%	3.3%	-0.1%
Storebrand Sverige	8.8%	18.4%	-22.8%	35.7%	8.2%	31.9%	-5.0%	10.3%	9.1%	6.5%
Storebrand Sverige Plus	8.3%	16.8%	-24.6%	36.2%	15.9%	33.9%	-3.5%	10.1%	5.2%	_
Storebrand Sverige Småbolag Plus	7.4%	12.9%	-32.3%	33.6%	_	_	_	_	_	-
Storebrand USA	33.3%	21.0%	-9.3%	39.3%	7.8%	38.4%	3.5%	8.7%	19.5%	8.2%
Storebrand USA Plus	30.5%	18.9%	-	_	_	_	-	-	_	_
<del></del>										

In cases where the fund comprises of several share classes, the return above refers to share class A SEK.

# **Fund rules**

#### § 1 The legal status of the Fund, etc.

The name of the fund is Storebrand Global Plus, referred to below as The Fund is a UCITS fund (mutual fund) in accordance with the Swedish UCITS Act (2004:46).

Fund assets are owned jointly by the fund unit-holders. The Fund may not acquire rights or assume obligations. The Fund Management Company referred to in Clause 2 represents the unit-holders in all matters relating to the Fund, decides on the assets included in the Fund and also exercises any rights deriving from the assets.

A fund unit is a right to as large a proportion of a UCITS fund as corresponds to the net assets divided by the number of units in circulation. However, as this Fund contains unit classes, the value of a fund unit is determined considering the conditions associated with each unit class (see below).

The Fund comprises share classes subject to the following conditions:

#### A) Share class A SEK

Accumulating (non-dividend-paying) share class, traded in SEK.

#### B) Share class B SEK

Dividend-paying share class, with a minimum initial subscription amount of one hundred thousand (100,000) SEK, traded in SEK.

#### C) Share class C SEK

Accumulating (non-dividend-paying) share class with special conditions for distribution, traded in SEK.

#### D) Share class D SEK

Dividend-paying share class with special conditions for distribution, traded in SEK.

#### E) Share class A EUR

Accumulating (non-dividend-paying) share class, traded in EUR.

#### F) Share class B EUR

Dividend-paying share class, with a minimum initial subscription amount of ten thousand (10,000) EUR, traded in EUR.

#### G) Share class C EUR

Accumulating (non-dividend-paying) share class with special conditions for distribution, traded in EUR.

#### H) Share class D EUR

Dividend-paying share class with special conditions for distribution, traded in EUR.

#### I) Share class A NOK

Accumulating (non-dividend-paying) share class, traded in NOK.

#### J) Share class C NOK

Accumulating (non-dividend-paying) share class with special conditions for distribution, traded in NOK.

#### K) Share class A USD

Accumulating (non-dividend-paying) share class, traded in USD.

#### L) Share class C USD

Accumulating (non-dividend-paying) share class with special conditions for distribution, traded in USD.

#### M) Share class A DKK

Accumulating (non-dividend-paying) share class, traded in DKK.

#### N) Share class C DKK

Accumulating (non-dividend-paying) share class with special conditions for distribution, traded in DKK.

The fee levels for the different share classes are shown in Clause 11.

Share classes with special conditions for distribution (C SEK, D SEK, C EUR, D EUR, C NOK, C USD, C DKK) are only available for

- investors who, in accordance with a contract for investment services in accordance with Chapter 2, Section 1 of the Securities Market Act (2007:528), or corresponding Swedish or foreign regulations, invest in the Fund subject to the precondition that there is a valid written contract between the Fund Management Company and the party providing the investment service, or an intermediary party in the distribution chain, that expressly permits distribution of the share class and where no payment is made to the party providing the investment service by the Fund Management Company, or
- an insurance undertaking that, in accordance with a contract with a policyholder, invests in the Fund subject to the precondition that there is a valid written contract between the Fund Management Company and the insurance undertaking or an insurance distributor that expressly permits investment in of the share class and where no payment is made to the insurance undertaking or insurance distributor by the Fund Management Company.

The Fund comprises share classes, which means that the value of a fund unit in one share class will differ from the value of a fund unit in another share class. The units within each share class are equal in size and carry equal rights to the property included in the Fund.

The party that has distributed fund units to a unit-holder is responsible for ensuring that the unit-holder receives the share class to which they are entitled. The conditions for the various share classes apply to the investor regardless of whether their holding has been directly registered or nominee-registered with the Fund Management Company. The party that distributed the share class to the investor is responsible for ensuring that the investor satisfies the conditions for a share class.

When an insurance undertaking has invested in fund units in accordance with a contract with a policyholder, the insurance undertaking or insurance distributor that has a contract with the policyholder is responsible for ensuring that the insurance undertaking receives the share class to which they are entitled.

A unit-holder cannot simultaneously satisfy the conditions for different share classes with the same monetary funds. In the event that a unit-holder, for example, satisfies the conditions for a share class with special conditions for distribution, the unit-units will be converted to that share class. In the event that a unit-holder no longer satisfies the conditions for a share class with special conditions for distribution, the unit-hold units will be converted to a share class without special conditions for distribution. All conversions are implemented without changing the dividend conditions or currency. The foregoing applies regardless of whether the unit-holding is directly registered or nominee-registered (at one or more levels) with the Fund Management Company. Where it is necessary to implement a conversion owing to the unit monetary funds no longer satisfying the conditions for a share class, and provided no receiving share class (with the same conditions for dividends and currency) is open for subscription, a conversion will be made to the share class that most closely corresponds to the share class whose conditions the unit-hold monetary funds no longer satisfy. An assessment of the receiving share class shall be made by the Fund Management Company, distributor, insurance undertaking and insurance distributor that have a contract with the unit-holder and policyholder respectively. This party shall notify the unit-holder and policyholder respectively about such a conversion.

The operation is to be conducted in accordance with these Fund Rules, the Articles of Association for the Fund Management Company, the Swedish UCITS Act and other applicable legislation.

#### § 2 **Fund Manager**

The Fund is managed by Storebrand Fonder AB, corporate ID number 556397-8922, referred to in these Rules as the Management

#### § 3 The Depository and its details

J.P. Morgan SE, Stockholm Bankfilial (bank branch), corporate ID number 516406-1110, referred to below as

The Depository shall implement the Fund Management decisions relating to the Fund and also receive and safekeep the assets of the Fund. The Depository shall verify

that decisions relating to the Fund made by the Fund Management Company, such as valuation, redemption and sale of fund units, are implemented in accordance with legislation, regulations and these Fund Rules.

#### § 4 **Nature of the Fund**

The Fund is an equity fund that invests in the world's stock markets and is managed according to the Fund Management Company principles for sustainable investments.

The fund's objective is to achieve, as far as possible, a return level and risk level corresponding to the markets on which the fund is positioned, defined as the fund's benchmark, as shown in the information brochure, taking into account the sustainability criteria of the fund.

#### § 5 Investment objective of the Fund

The assets may be invested in transferable securities, fund units and also in accounts with credit institutions.

At least 90 per cent of assets under management shall be invested in equities and equity-related transferable securities.

Transferable securities shall be issued by global companies or issued by companies with financial instruments admitted to trading on a regulated market globally and also by companies whose transferable securities are, or are intended within one year of issue to be, admitted to trading on a regulated market globally or the subject of regular trading on some other market globally that is regulated and open to the public.

The Fund may invest no more than ten per cent of the value in such funds and corresponding foreign fund under takings as referred to in Chapter 5, Section 15 of the Swedish UCITS Act.

The Fund may lend financial instruments of a scope corresponding to no more than 20 per cent of the fund assets.

The fund is managed according to the fund company's sustainable principles investments which mean that the fund refrains from, among other things to invest in companies that violate international norms and conventions. It includes, among other things, human rights, labor law and international law, corruption and economic crime, serious climate and environmental damage and controversial weapons (nuclear weapons, cluster bombs, landmines, chemical and biological weapons).

The fund also excludes, among other things, companies whose turnover to more than five percent comes from tobacco, weapons, alcohol, commercial gambling, pornography, cannabis, fossils fuels and companies with large fossil reserves. Further information about the fund's sustainability criteria can be found in the fund's information brochure and at www.storebrandfonder.se.

#### § 6 **Markets**

The assets may be invested in regulated markets or corresponding markets outside the EEA. Trading may also be conducted on another market within or outside the EEA that is regulated and open to the public and also on multilateral trading facilities (MTFs) and similar trading platforms.

Units in funds and fund companies may also be bought and sold directly from each managing fund company.

#### § 7 **Special investment objectives**

The Fund's assets may not be invested in transferable securities and money market instruments as referred to in Chapter 5, Section 5 of the Swedish UCITS Act.

The Fund may invest in derivative instruments and OTC derivatives with such underlying assets as referred to in Chapter 5, Section 12, first paragraph of the Swedish UCITS Act, with a view to making management of the assets more efficient. management more means such trades in derivative instruments that aim to reduce the costs and risks of management.

#### 88 **Valuation**

The value of the Fund is calculated by deducting the liabilities accruing to the Fund from the assets.

The assets include financial instruments, cash, including short-term money-market investments, and other assets belonging to the Fund. Financial instruments included in the Fund are valued on the basis of their prevailing market value.

If no such value exists or if the Fund Management Company considers that the value is misleading, financial instruments may be included at the value determined by the Fund Management Company on objective grounds. When making a valuation objective a market value is determined on the basis of information about the last price paid or the indicative buy price from the market maker if one is designated for the issuer. If such information is not available or is not considered reliable, the market value will be determined using information from independent brokers or other external independent sources.

Such derivative instruments as referred to in Chapter 5, Section 12 of the Swedish UCITS Act are valued on the basis of a market value determined on objective grounds based on information about the last price paid or the indicative buy price from the market maker if one is designated for the issuer. If such information is not available or is not considered reliable, the market value will be determined using information from independent brokers or other external independent sources. If, when making a valuation of OTC derivatives as referred to in the second paragraph of Chapter 5, Section 12 of the Swedish UCITS Act, a market price cannot be determined in accordance with either of the alternatives above or it becomes apparent that it is misleading, a market value will be determined based on generally accepted model valuations.

The theoretical models used are instrument specific.

Cash and current receivables (investments in accounts with credit institutions, short-term money-market investments and also cash for securities sold) are valued at the amount expected to be realised.

The fund's liabilities include accrued compensation to the fund's managers, custodians, tax liabilities, non-liquidated purchases and other liabilities relating to the fund.

As the Fund comprises share classes, the value of a fund unit is determined considering the conditions associated with each share class. The value of a fund unit in a share class in the Fund comprises the value of the unit class divided by the number of units in circulation for the share class in question.

#### 89

#### Sale and redemption of Fund units

The sale and redemption (repurchase) of fund units for each share class are made in the currency specified in Clause 1.

The sales price and redemption price of a fund unit amounts to the value of the fund unit on the date of sale or redemption calculated in accordance with Clause 8. Sales and redemptions are made at a price that is not known to the unitholder at the time of the request for sale or redemption.

A sale (unit-purchase) and redemption (unit-sale) may normally be made on each banking day. However, the Fund is not open for sale and redemption on such banking days when the assets cannot be valued in a way considered to ensure the equal rights of the fund unitholders, for example owing to the complete or partial closure of one or more of the markets on which a significant proportion of the publicly listed assets are traded.

A request for subscription or redemption must be made in accordance with the provisions of the Information Brochure. If a request for subscription or redemption is received by the Fund Management Company no later than the point in time and in accordance with the conditions specified in the Information Brochure, the request will be executed on the next banking day. The cut-off time could be brought forward for half banking days. Relevant times are shown on the Fund Management website. A request received after the specified time is executed on the following banking day.

If resources for redemption must be acquired through the sale of securities, such sale will be made and the redemption executed as soon as possible. In the event that such a sale could significantly disadvantage the interests of other unitholders, the Fund Management Company may postpone the sale after notifying Finansinspektionen (Swedish Financial Supervisory Authority).

The fund unit value is normally calculated by the Fund Management Company on each banking day. The Fund Management Company does not calculate the fund unit value if the Fund is closed for sale and redemption in light of a circumstance specified in this rule and in Section 10. As regards a request for sale or redemption that is received when the Fund is closed for sale and redemption, the fund unit value is normally determined on the next banking day.

A request for sale or redemption may only be withdrawn if the Fund Management Company so permits. A fund order cannot be limited.

The last published fund unit value is published on the Fund Management Companys website, after the fund unit value has been determined as above.

#### § 10 **Extraordinary circumstances**

The Fund may be closed for the sale and redemption of fund units in the event that such extraordinary circumstances have occurred whereby the assets of the Fund cannot be valued in a manner that ensures the equal rights of the fund unit-holders.

#### § 11

#### Fees, charges and remuneration

Remuneration is paid out of the assets to:

- a) the Fund Management Company for management, analysis, administration, accounting, register keeping and also audit costs. Remuneration is payable in the form of a fixed fee based on the value. This fee, which is calculated daily, is charged by the Fund Management Company at the end of each month and may correspond annually to a percentage rate of no more than 0.4 per cent of the value for share classes designated A and B and a percentage rate of no more than 0.3 per cent of the value for share classes designated C and D.
- b) the Depository for the administration and safekeeping of assets according to the Swedish UCITS Act.
- c) the Fund Management Company for costs relating to supervisory activities according to the Swedish UCITS Act.

The total cost according to a), b) and c) above may amount in aggregate to 0.5 per cent per year of the average value for share classes designated A and B and to 0.4 per cent for share classes designated C and D. The charges for b) and c) are levied on an ongoing basis.

In addition to the provisions above, there are also additional costs for brokerage, tax, etc., when the Fund purchases and sells financial instruments. These costs are charged to the Fund. Value added tax and other taxes applicable at any given time are also added.

Information on the maximum fixed fee and maximum performance-based fee that may be charged for the management of the funds or equivalent foreign fund managers in whose fund shares the Fund invests, can be found in the Fund's information brochure.

#### § 12 **Dividend**

The following applies if a share class pays dividends in accordance with Clause 1.

The Fund Management Company makes annual decisions about the dividend to be paid to the fund unit-holders from dividend-paying share classes. This dividend is calculated on the basis of the dividend-paying unit proportion of the value. The basis of the dividend is the return on the assets or other amounts receivable. The dividend may be set at a higher or lower amount than the return if the Fund Management Company considers this to be in the interests of unit-holders. Refer to the Information Brochure for more detailed information about the objective relating to the amount of the dividend.

Dividends are paid during the period March to June of the year after the financial year. Dividends are payable to fund unit-holders registered for dividend-payable fund units on the distribution date determined by the Fund Management Company. The Fund Management Company is also entitled to decide on additional dividends during the year if this is in the interests of unit-holders.

The value of the non-dividend-paying fund units included in the Fund is not affected by dividends. However, dividends change the ratio between the value of the dividend-paying fund units and the non-dividend-paying units respectively through the value of the dividend-paying fund units reducing in relation to the amount of the dividend. The ratio changes annually in conjunction with the dividend.

The amount of the dividend is determined as a percentage share of the total value of the dividend-paying fund units at the time of the dividend. The dividend is reinvested in new units unless the unit-holders have given written notice of the details required for cash payment in accordance with the Fund Management instructions.

#### § 13 The financial year

The financial year for the Fund is the calendar year.

#### § 14 Half-yearly reports and annual reports, amendment of Fund Rules

The Fund Management Company shall provide a half-yearly re-port for the Fund for the first six months of the financial year within two months from the end of the half year and also an annual report for the Fund within four months of the end of the financial year. These reports shall be sent to unit-holders who request them free of charge, and the Fund Management Company and Depository shall also make them available.

The Fund Rules may only be amended by a decision of the Board of the Fund Management Company, and such amendment must be submitted to Finansinspektionen for approval. When an amendment has been approved, the Fund Management Company and Depository shall make the decision available and also, when applicable, announce it in the manner directed by Finansinspektionen.

#### § 15 Pledging

If a fund unit-holder wishes to pledge fund units in the Fund, the fund unit-holder and/or the pledgee shall notify the Fund Management Company of the pledge in writing. This notification shall indicate who the fund unit-holder/ pledgor is, who the pledgee is, the Fund to which the pledged fund units rela- te and also any restrictions on the scope of the pledge

This notification shall be signed by the pledgor.

The Fund Management Company shall include information about the pledge in its register of fund unit-holders.

The fund unit-holder shall be notified in writing that information about the pledge has been added to the register. When the pledge ceases, the Fund Management Company following notification from the pledgee shall remove the information about the pledge from the register.

Unit-holders may transfer their fund units. Current charges for processing pledges and transferring fund units are provided in the Information Brochure.

#### § 16 **Limitation of liability**

The following is indicated by Chapter 2, Section 21 of the Swedish UCITS Act: a fund unit-holder has incurred a loss through the Fund Management Company violating this Act or the fund rules, the Fund Management Company must compensate the loss.

Furthermore, it is provided by Chapter 3, Sections 14 to 16 of the Swedish UCITS Act, that if the Depository or a party that has financial instruments in safekeeping on the assignment of the depository has lost financial instruments that are in safe- keeping with the depository, the institution shall without any undue delay reinstate them with financial instruments of the same kind or pay the Fund Management Company an amount corresponding to this value on behalf of the UCITS fund. The depository is not liable according to the first sentence if the institution can demonstrate that the loss was caused by an external event outside the reasonable control of the institution, and whose consequences were impossible to avoid despite all reasonable efforts having been made. An outsourcing

agreement relating to the safekeeping of assets and verification of ownership rights in accordance with Chapter 3, Section 6 of the Swedish UCITS Act does not relieve the depository of its liability for losses and other damage under this Act. This also applies if the contracting party has sub-delegated the assignment.

If a fund unit-holder has incurred a loss other than as referred to above owing to a depository or a contracting party intentionally or through negligence having contravened the Swedish UCITS Act or other legislation governing their activity, the institution must indemnify such loss.

Without deviating from the provisions laid down in Chapter 2, Section 21 and Chapter 3, Sections 14 to 16 of the Swedish UCITS Act, the following applies:

As regards all of the measures that are the responsibility of the Depository and Fund Management Company, the Fund Management Company and Depository are not liable for losses resulting from Swedish or foreign legislation, action by a Swedish or foreign public authority, act of war, strike, blockade, boycott, lockout or other similar circumstance. The reservation as regards strikes, blockades, boycotts and lock- outs also applies if the Depository and/ or the Fund Management Company are themselves subject to or implement such industrial action.

The Fund Management Company and Depository are not liable for losses caused by a Swedish or foreign exchange or other market place, CSD or clearing organisation or some other party that provides corresponding services or by any other contracting party that the Fund Management Company or Depository has engaged with due care. Neither the Fund Management Company nor Depository is liable for losses that may arise as a result of a limitation in their power of control that may be implemented against the Fund Management Company or the Depository in relation to financial instruments or for other loss caused by the said organisations or contracting party having become insolvent.

Any loss incurred in other cases shall not be compensated by the Depository and/or Fund Management Company, provided the Depository or Fund Management Company has acted with due care. The Depository/Fund Management Company is not in any case liable for indirect losses. Nor is the Fund Management Company liable for losses caused by a unit-holder or some other party breaching an act, ordinance, regulation or these Fund Rules. In this connection, unit-holders are made aware that they are liable for documents submitted to the Fund Management Company being correct and signed by an authorised

signatory and also for the Fund Management Company being notified of amendments in respect of the information provided.

If there are impediments to the Depository or Fund Management Company making payment or implementing some other measure as a result of a circumstance mentioned above, such measure may be postponed until such time as the impediment has ceased. In the event of a delay in payment, the Depository or Fund Management Company shall pay interest according to the interest rate applicable on the due date for payment, provided interest has been promised. If interest has not been promised, the Depository or Fund Management Company is not liable to pay interest at an interest rate that is higher than the applicable reference interest rate fixed from time to time by Riksbanken [Swedish Central Bank] in accordance with Section 9 of the Interest Act (1975:635), with a supplement of two percentage points.

If the Depository or Fund Management Company is impeded from receiving payment as a consequence of circumstances described in the preceding paragraph, the Depository or Fund Management Company is entitled to interest for the period during which the impediment prevailed, in accordance with the conditions applicable on the due date.

#### § 17 **Permitted investors**

The fact that the Fund is intended for the general public does not mean that it is intended for such investors whose subscription of units in the Fund or other participation in the Fund contravenes the provisions of Swedish or foreign legislation or regulations. Nor is the Fund intended for such investors whose subscription or holding of units in the Fund means that the Fund or the Fund Management Company becomes obliged to take registration or other measures that the Fund or Fund Management Company would not otherwise have been obliged to take. The Fund Management Company is entitled to refuse to sell to such investors as mentioned above in this paragraph.

The Fund Management Company may redeem a unitunits in the Fund contrary to the wishes of the unit-holder or without prior consent if it should transpire that a unit-holder subscribed for units in the Fund in contravention of the pro-visions of Swedish or foreign legislation or regulations or that the Fund Management Company, owing to the unit-sale or holding in the Fund, becomes obliged to take registration or other measures that the Fund or Fund Management Company would not have

been obliged to take if the unit-holder had not held units in the Fund.

Redemption according to the preceding paragraph shall be executed immediately. The provisions on payment of redemption proceeds contained in Clause 9 above shall also apply in the event of redemption according to this Clause 17.

The original Fund Rules and Prospectus were prepared in Swedish. This is a translated version, which is published with reservations regarding possible errors and omissions as well as erroneous translation.

The original Fund Rules and Prospectus are available in Swedish at www.storebrandfonder.se or by contacting Storebrand Fonder AB on +46 8 614 50 00.

